# **Moscow Exchange**

# Market Data Multicast FIX/FAST Platform

# User Guide

Moscow Exchange Version 4.0 December 26, 2014

# Contents

	erview	
1.1.	Document History	5
1.2.	Streaming Data	7
1.3.	Incremental Messaging	7
1.4.	FIX Format	7
1.5.	FAST Compression	7
1.6.	Multicast Delivery	7
1.7.	Recovery	8
2. Get	tting Started with MOEX Market Data FIX/FAST Multicast Platform	9
2.1.	Basic Scenario – Connect before the Trade Day Started	9
2.2.	Connect after the Trade Day Started	9
2.3.	Incremental Feeds A and B Arbitration	. 10
3. Co	re Functionality	. 12
3.1.	Platform Architecture	. 12
3.2.	FAST Implementation	. 15
3.2	.1 Introduction	. 15
3.2	.2 Stop Bit Encoding	. 16
3.2	.3 Implicit Tagging	. 16
3.2	.4 Field Encoding Operators	. 17
3.2	.5 FAST Template	. 17
3.2	.6 Decoding overview	. 19
3.2		
3.3.	Data Feeds	. 23

3.3.1	Instruments Feed	
3.3.2	OrderBook, Market Statistics, Orders, and Trades Feeds	
3.3.3	Market Recovery Feeds	
3.3.4	Trading Session Status and HeartBeat messages	
3.3.5	TCP Replay	
3.4. Re	ecovery	
3.4.1	Market Recovery Overview	
3.4.2	Recovering Data – Process	
3.4.3	TCP Replay	
4. FIX M	Aessage Specification	
4.1. FI	IX Component Blocks	
4.1.1	Standard Message Header	
4.1.2	Standard Message Trailer	
4.1.3	Instrument	
4.1.4	Instrument Extension	
4.1.5	Market Segment	
4.2. FI	IX Session-Level Messages	
4.2.1	Logon (A)	
4.2.2	Logout (5)	
4.2.3	Heartbeat (0)	
4.3. FI	IX Application-Level Messages	
4.3.1	Security Definition (d)	
4.3.2	Security Status (f)	
4.3.3	Trading Session Status (h)	

	4.3.4	4 Market Data Request (V)	.42
	4.3.5	5 Market Data - Snapshot/Full Refresh (W)	.43
	4.3.6	6 Market Data - Incremental Refresh (X)	50
5.	Netv	work Connectivity Guide	. 57
	5.1. (	Configure a VPN connection with MOEX using Windows XP	. 57
	5.2.	Configure a VPN connection with MOEX using Windows 7	.71
	5.3.	Configure a VPN connection with MOEX using OpenSUSE	. 81
	5.4.	Troubleshooting	. 85

# **1. Overview**

**1.1** Document History

This document describes the Moscow Exchange (identified as MOEX below) MOEX Market Data Multicast FIX/FAST Platform. This platform provides the new highly efficient mechanism for delivering MOEX Market Data to market data consumers. The mechanism utilizes the FIX protocol for messages structure and syntax, FAST protocol for optimization of data streaming, and UDP protocol for delivering data to multiple users efficiently.

MOEX Market Data Multicast FIX/FAST Platform includes the following aspects: streaming data, incremental messaging, FIX format, FAST compression, multicast delivery, and recovery.

1.1. Document History				
Date	Description			
May 25, 2011	Original version of this document			
December 12, 2012	Clarifications added			
April 08, 2013	Negotiated and REPO deals – specific fields added			
	Message format changes to separate SECBOARD, Trading Status, and Trading Period in			
	individual tags.			
	Additional fields to support REPO with CCP, Closing Auctions, Discrete Auctions, Dark pool			
	auctions, T+2 trading data			
	New FAST compression template			
	Improved readability and fixing document's errata			
May 24, 2013	Fixing document errors and adding clarifications per users' feedback. Removing unused fields			
	from document.			
	Compression template has been corrected.			
	Document has revision marks ON to highlight changes.			
September 04, 2013	Updated specifications for units (lots or securities) that are used in trading volumes (271)			
March 26, 2014	Added field, due to changes in the Listing Rules.			
December 26, 2014	MFIX Market Data Multicast 4.0 code is based on unified with MFIX Transactional licensed			
	library FIX Antenna C ++ version 2.9.			
	Security Status messages are published in a separate ISF channel and removed			
	from other incremental channels			
	Date           May 25, 2011           December 12, 2012           April 08, 2013           May 24, 2013           May 24, 2013           September 04, 2013           March 26, 2014			

	<ul> <li>FAST template change</li> <li>Code change to eliminate temporal crossed book conditions in Order List channel</li> <li>Aggregated Orderbook publishing latency greatly improved and is now equal to OLR and TLR channels</li> <li>Aggregated Orderbook (OBR) channel publishes all price levels</li> <li>MDEntryTime (273) and OrigTime (9412) fields are added to the aggregated Ordebook Channel to indicate the timestamp of last change</li> </ul>
	<ul> <li>Order List Refresh (OLR) channel contains new DealNumber (9885) field indicating trade number that caused order change or deletion.</li> <li>Market Statistics channel (MSR) contains new entry MDEntryType 269 ='e', CXFlag (5154) indication prevention of uncovered trading for security</li> <li>Market Data - Snapshot/Full Refresh (W) contains new field RouteFirst (7944) that marks first FAST message in a set of messages forming snapshot per security</li> <li>TradingSessionID (336) field was moved outside of repeating group in the Snapshot/Full Refresh (W) message</li> </ul>
	<ul> <li>New fields were added to the Security Definition (d) message:</li> <li>o QuoteText (9696) – COMMENTS field of native SECURITIES table</li> <li>o SettlFixingDate (9119) - the closing date of the shareholders' register</li> <li>o DividendNetPx (9982) – dividend value expressed in settlement currency</li> <li>Added new trading period code for the Opening Auction (625=S and 326=119)</li> <li>Multiple editings to improve readability, remove unused fields, add clarifications</li> <li>Added link to a file with technical policies and limitations of TCP replay channel New value added = '3' (Order exists) for tag 7017 VolumeIndicator</li> </ul>
July 10, 2015	Platform Architecture is supplemented with a brief description of the service FAST UDP multicast marketdata to participants in the stock and currency markets.

#### 1.2.Streaming Data

Streaming data is the model which allows one to compose a continuous sequence of information of determinate length into one message. It is promote to decrease latency and provide very high volume data routing.

#### **1.3.Incremental Messaging**

Incremental data model clearly provides less wasteful on resources. Minimum numbers of instructions are needed to update the book: add, change, delete. An incremental approach sends only necessary data of market events and is intended to significantly reduce data content.

**1.4.FIX Format** 

MOEX Market Data Multicast FIX/FAST Platform uses FIX message format for messages structure and syntax. Message fields are delimited using the ASCII 01 <SOH> character. They are composed of a header, a body, and a trailer.

For more information about used messages and tags, see section 4. FIX Message Specification .

#### **1.5.FAST Compression**

FAST is a binary compression algorithm used to purpose of the optimization of FIX messages. FAST benefits include reduced bandwidth and reduced latency. They are achieved at the expense of increased processing time and more complex processing algorithms. The FAST Protocol uses the following approaches to compact data messages: - implicit tagging;

- field encoding;
- presence map;
- stop bit;
- binary encoding.

These approaches assume that the structures of the transferred messages as well as encoding rules are agreed between the counter parties. This is usually done via the exchange of machine readable XML-based FAST templates.

For more information about FAST Implementation in MOEX Market Data Multicast, see section 3.2. FAST Implementation.

#### **1.6.Multicast Delivery**

Messages are disseminated over the UDP protocol, which allows the Platform to transfer a single packet to multiple destinations and provides lower than TCP transmission latency.

One FAST encoded FIX message does not occupy more than one UDP packet. This ensures the feed is optimized for bandwidth efficiency by reducing the impact of multiple network headers and provides support for FAST field encoding to utilize the full suite of operators including Increment and Copy. These operators will only be used across a set of messages within a single packet.

Currently MOEX Market Data Multicast FIX/FAST Platform does not send more than one FAST encoded FIX message in a UDP packet, but such possibility can be added in future releases.

To minimize confusion MOEX Market Data Multicast FIX/FAST Platform sends messages from different tables of the Trading System to different multicast groups.

# 1.7.Recovery

Rapid recovery is increasingly important as clients must be always in the market. Recovery processes are very useful for recipients to minimize the probability of a data loss.

MOEX Market Data Multicast FIX/FAST Platform provides data recovery in two ways:

- Market data recovery using market snapshots suitable for the recovery of a large-scale data loss (i.e. late joiner or major outage);
- TCP Replay of the sent messages suitable for the recovery of a small-scale data loss (in case when some messages are lost during the transfer).

# 2. Getting Started with MOEX Market Data FIX/FAST Multicast Platform

#### 2.1. Basic Scenario - Connect before the Trade Day Started

In general, clients should start listening to MOEX Market Data Multicast FIX/FAST Platform some time before the trading day starts. This ensures that client will start receiving actual market data without performing any recovery process. The procedure is the following:

- 1. Download the actual multicast IP addresses configuration file from ftp. Configuration file is the XML-file describing the connectivity parameters (feeds multicast addresses, ports, etc.).
- 2. Download the FAST template from ftp. See section 3.2.5 for the description of the FAST template.
- 3. Start listening Incremental Feed(s) and sequentially apply received data.

# 2.2.Connect after the Trade Day Started

If client starts listening to MOEX Market Data Multicast FIX/FAST Platform sometime after the trading day started, it should keep the following procedure:

- 1. Download the actual multicast IP addresses configuration file from ftp. Configuration file is the XML-file describing the connectivity parameters (feeds multicast addresses, ports, etc.).Download the FAST template from ftp. See section 3.2.5 for the description of the FAST template.
- 2. Start listening Instrument Definitions feed to get a list of securities. In addition, IDF feed acts as a snapshot channel for the Instrument Status channel
- 3. Start listening required OrderBook, Orders, Statistics, Trades, Instrument Status feeds and queue received data.
- 4. Start listening corresponding OrderBook Recovery, Orders Recovery, Statistics Recovery, Trades Recovery. For each instrument, receive snapshot where values of fields 369 and 83 for a given instrument are greater than minimal values of corresponding fields 34 and 83 in the queued updates for that instrument.
- 5. Apply all updates where tags 34 and 83 are greater than in snapshot for selected instrument.
- 6. Continue receiving and normal processing incremental data for selected instrument.
- 7. Repeat steps 5-6 for all instruments you need. Alternatively, you can start queuing data until you get full snapshot cycle from message sequence number 1 to next snapshot cycle message with sequence number 1 and apply all updates for all instruments at once.
- 8. Stop listening Recovery Feed(s) when all needed instruments are in sync with incremental feed(s).

#### **2.3.Incremental Feeds A and B Arbitration**

Data in all UDP Feeds are disseminated in two identical feeds (A and B) on two different multicast IPs. It is strongly recommended that client receive and process both feeds because of possible UDP packet loss. Processing two identical feeds allows one to statistically decrease the probability of packet loss.

It is not specified in what particular feed (A or B) the message appears for the first time. To arbitrate these feeds one should use the message sequence number found in Preamble or in tag 34-MsgSeqNum. Utilization of the Preamble allows one to determine message sequence number without decoding of FAST message.

Processing messages from feeds A and B should be performed using the following algorithm:

- 1. Listen feeds A and B
- 2. Process messages according to their sequence numbers.
- 3. Ignore a message if one with the same sequence number was already processed before.
- 4. If the gap in sequence number appears, this indicates packet loss in both feeds (A and B). Client should initiate one of the Recovery process. But first of all client should wait a reasonable time, perhaps the lost packet will come a bit later due to packet reordering. UDP protocol can't guarantee the delivery of packets in a sequence.

Example:

Feed A	Feed B
34-MsgSeqNum = 59	34-MsgSeqNum = 59
34-MsgSeqNum = 60	34-MsgSeqNum = 60
34-MsgSeqNum = 62	34-MsgSeqNum = 61
34-MsgSeqNum = $63$	34-MsgSeqNum = 62
34-MsgSeqNum = 65	34-MsgSeqNum = 65

Messages are received from Feed A and Feed B.

- 1. Receive message # 59 from Feed A, process it.
- 2. Receive message #59 from Feed B, discard it, because this message was processed before from Feed A.
- 3. Receive message # 60 from Feed A, process it.
- 4. Receive message #60 from Feed B, discard it, because this message was processed before from Feed A.
- 5. Receive message #62 from Feed A, discard it and wait for message #61.
- 6. Receive message # 61 from Feed B, process it.

- 7. Receive message # 62 from Feed B, process it.
- 8. Receive message #62 from Feed A, discard it, because this message was processed before from Feed B.
- 9. Receive message # 63 from Feed A, process it.
- 10. Receive message #65 from Feed A, discard it and wait for message #64.
- 11. Receive message #65 from Feed B, discard it and wait for message #64.
- 12. Begin recovery process, because gap is detected. Message #64 is missed.

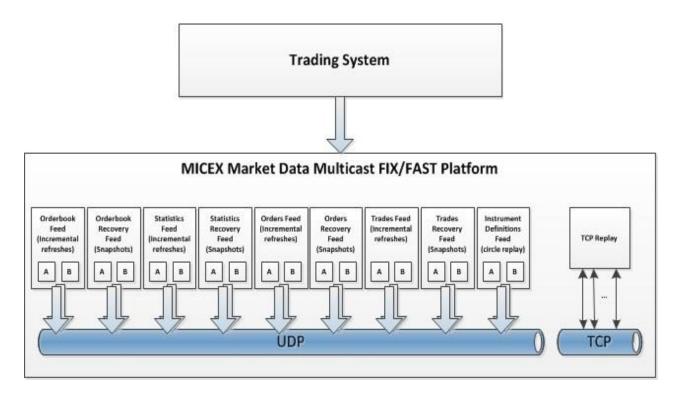
# 3. Core Functionality

# **3.1.Platform Architecture**

UDP channels used to transfer market data from MOEX. UDP channels are also used for recovery process, TCP connection is used to replay sets of lost messages, already published in the one of UDP Channels.

Following feeds are used in the system:

- 1. Basic:
  - 1.1. Market Data Incremental Refresh feeds.
  - 1.2. Instrument Definition feeds.
- 2. Recovery:
  - 2.1. Market Recovery feeds.
  - 2.2. TCP Replay sessions.



MOEX Market Data Multicast broadcast feeds:

• Basic Feeds:

• Aggregated OrderBook Feeds (OBR)

- OrderBook Feed A
- OrderBook Feed B
- Market Statistics Feeds (MSR)
  - Statistics Feed A
  - Statistics Feed B
- o Active Orders List Feeds (OLR)
  - Orders Feed A
  - Orders Feed B

• Trades List Feeds (TLR)

- Trades Feed A
- Trades Feed B

○ Instrument Status Feeds (ISF):

- Status Feed A;
- Status Feed B;

#### • Recovery Feeds:

o Aggregated OrderBook Recovery Snapshot Feeds (OBS)

- OrderBook Recovery Feed A
- OrderBook Recovery Feed B

o Market Statistics Recovery Snapshots Feeds (MSS)

- Statistics Recovery Feed A
- Statistics Recovery Feed B

o Active Orders List Recovery Snapshots Feeds (OLS)

- Orders Recovery Feed A
- Orders Recovery Feed B

• Trades List Recovery Snapshot Feeds (TLS)

- Trades Recovery Feed A
- Trades Recovery Feed B
- Instruments Definitions Feeds (IDF), also used as recovery feed for ISF feed:
  - o Instruments Definitions Feed A
  - o Instruments Definitions Feed B

Besides publishing market data in UDP channels, MOEX Market Data Multicast FIX/FAST Platform can accept TCP requests from clients. The replay of data from the following feeds can be requested over TCP connection:

○ OrderBook Feed (OBR)

• Statistics Feed (MSR)

- o Orders Feed (OLR)
- o Trades Feed (TLR)
- Instrument Status Feed (ISF)

There are some restrictions for market data transfer over TCP connection. Effective numeric values can be found in the TCP\_Replay\_Limits.pdf file located at <u>ftp://ftp.moex.com/pub/FAST/ASTS/config/</u> folder.

Note:Moscow Exchange started a second FAST UDP multicast market data feed . This make it possible clients to receive market data from two parallel data sources or to switch to the second feed in case of error with the first one.

The following features of the service provided:

1.Service names: ASTS\_FAST (current), ASTS\_FAST2 (new).

2.FAST templates, server-side software, data contents, and MDEntryID fields identical for both services.

3.FAST message sequence numbers for ASTS\_FAST and ASTS\_FAST2 services do NOT match.

4.Each service publishes two copies, A and B, of udp multicast network packets.

5. The characteristics and configuration of multicast groups and addresses for the existing service instance will not change.

6. The data publishing latencies of the new and existing services are not expected to differ by more than few tens of microseconds; however, the exact values may depend on individual network routes to each client. Before comparing the latencies of both services, please ensure that your equipment, software, and network lines will not be overloaded by the doubling of the traffic.

# **3.2.FAST Implementation**

This part contains the description of the implementation FIX Adapted for STreaming (FAST) protocol.

#### **3.2.1 Introduction**

The FIX Adapted for STreaming (FAST) Protocol has been developed as part of the FIX Market Data Optimization Working Group. FAST is designed to optimize electronic exchange of financial data, particularly for high volume, low latency data dissemination.

FAST is a data compression algorithm that significantly reduces bandwidth requirements and latency between sender and receiver. FAST works especially well at improving performance during periods of peak message rates. FAST extends the base FIX specification and assumes the use of FIX

message formats and data structures. FAST is a standalone specification that uses templates to encode an instance of an application type, or part thereof, as a stream of bytes, and to inform the receiver which operations to use in decoding.

MOEX Market Data Multicast Platform distributes FIX messages which are encoded in FAST. The Preamble is found before the FAST encoded message, and contains the sequence number (Fig 1).

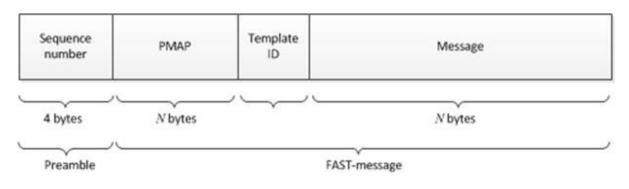


Figure 1

#### 3.2.2 Stop Bit Encoding

An important property of the FAST transfer encoding is the use of stop bit encoded entities. In FAST, a stop bit is used instead of FIX's traditional <SOH> separator byte. Thus 7 bits of each byte are used to transmit data and the eighth bit is used to indicate the end of a field.

#### 3.2.3 Implicit Tagging

In traditional FIX messages each field takes the form "Tag=Value<SOH>" where the tag is a number representing which field is being transmitted and the value is the actual data content. The ASCII <SOH> character is used as a byte delimiter to terminate the field. For example: 35=x|268=3 (message header)

279=0|269=2|270=9462.50|271=5|48=800123|22=8 (trade)

279=0|269=0|270=9462.00|271=175|1023=1|48=800123|22=8|346=15 (new bid 1)

279=0|269=0|270=9461.50|271=133|1023=2|48=800123|22=8|346=12 (new bid 2)

FAST eliminates redundancy with a template that describes the message structure. This technique is known as implicit tagging as the FIX tags become implicit in the data. A FAST template replaces the tag=value syntax with "implicit tagging" as follows:

• tag numbers are not present in the message but specified in the template

• fields in a message occur in the same sequence as tags in the template

• the template specifies an ordered set of fields with operators.

#### 3.2.4 Field Encoding Operators

FAST functions as a state machine and must know which field values to keep in memory. FAST compares the current value of a field to the prior value of that field and determines if the new value should be constant, default, copy, delta (integer or string), increment, or tail.

Some operators rely on a previous value. A dictionary is a cache in which previous values are maintained. All dictionary entries are reset to the initial values specified after each UDP packet. Currently, MOEX sends one message per UDP packet. In this realization delta is not needed.

A field within a FAST template will generally have one of the Field Operators: Constant, Default, Copy, Delta, Increment.

A field within a FAST template will have one of the following Data Types: String, Signed Integer, Unsigned Integer, byte Vector, and Decimal.

#### 3.2.5 FAST Template

A FAST template corresponds to a FIX message type and uniquely identifies an ordered collection of fields. The template also includes syntax indicating the type of field and transfer decoding to apply. A template is communicated between MOEX and client systems in XML syntax using the FAST v1.1 Template Definition Schema maintained by FIX. The XML format is human- and machine-readable and can be used for authoring and storing FAST templates. Session Control Protocol (SCP) will not be used.

A template consists of Field Instructions that define the fields contained in the message. Field Instructions specify the field name, tag number, data type, field operator, and presence attribute that indicate if a field is optional or mandatory.

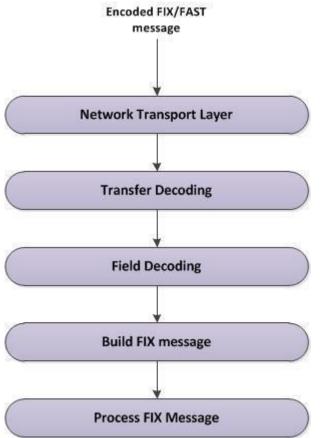
A sample market data template is shown below (Fig. 2). The syntax is standard XML and can be parsed using a variety of open source tools. Valid template syntax is determined by the FAST Template Schema which is available in the FAST v1.1 specification.

.03	Market Data - Incremental Refresh
.04	<template id="6" name="X" xmlns="http://www.fixprotocol.org/ns/fast/td/1.1"></template>
05 🖨	<pre><string id="35" name="MessageType"></string></pre>
06	<constant value="X"></constant>
07 -	
08	<string id="1128" name="ApplVerID"><copy></copy></string>
09	<string id="49" name="SenderCompID"><copy></copy></string>
10	<uint32 id="34" name="MagSeqNum"><increment></increment></uint32>
11	<uint64 id="52" name="SendingTime"><copy></copy></uint64>
L2	<pre><bytevector id="347" name="MessageEncoding" presence="optional"><default></default></bytevector></pre>
13 🛱	<sequence name="GroupMDEntries"></sequence>
L4	<length id="268" name="NoMDEntries"></length>
LS	<uint32 id="279" name="MDUpdateAction"><copy></copy></uint32>
L6	<string id="269" name="MDEntryType" presence="optional"><copy></copy></string>
.7	   
.8	   
.9	<pre><int32 id="83" name="RptSeq" presence="optional"><copy></copy></int32></pre>
0	<pre><decimal id="270" name="MDEntryPx" presence="optional"><copy></copy></decimal></pre>
21	<decimal id="271" name="MDEntrySize" presence="optional"><copy></copy></decimal>
22	<uint32 id="272" name="MDEntryDate" presence="optional"><copy></copy></uint32>
23	<uint32 id="273" name="MDEntryTime" presence="optional"><copy></copy></uint32>
24	   
2.5	   
2.6	   
27	<uint32 id="286" name="OpenCloseSettleFlag" presence="optional"><default></default></uint32>
2.8	<decimal id="451" name="NetChgPrevDay" presence="optional"><copy></copy></decimal>
29 白	<decimal id="236" name="Yield" presence="optional"><copy></copy></decimal>
30	<pre><decimal id="5384" name="AccruedInterestAmt" presence="optional"><copy></copy></decimal></pre>
31	<pre><decimal id="5510" name="ChgFromWAPrice" presence="optional"><copy></copy></decimal></pre>
32	<decimal id="5511" name="ChgOpenInterest" presence="optional"><copy></copy></decimal>
33	<pre><int32 id="6139" name="TotalNumOfTrades" presence="optional"><copy></copy></int32></pre>
34	<decimal id="6143" name="TradeValue" presence="optional"><copy></copy></decimal>
35	<int32 id="9168" name="OfferNbOr" presence="optional"><copy></copy></int32>
36	<int32 id="9169" name="BidNbOr" presence="optional"><copy></copy></int32>
37	<decimal id="9750" name="ChgFromSettlmnt" presence="optional"><copy></copy></decimal>
38	<pre><int32 id="10503" name="SumQtyOfBest" presence="optional"><copy></copy></int32></pre>
39	<string id="10504" name="OrderSide" presence="optional"><copy></copy></string>
10	<string id="10505" name="OrdStatus" presence="optional"><copy></copy></string>
41	<decimal id="10506" name="OrdBalance" presence="optional"><copy></copy></decimal>
42	<pre><decimal id="10507" name="OrdValue" presence="optional"><copy></copy></decimal></pre>
43	<decimal id="10509" name="MinCurrPx" presence="optional"><copy></copy></decimal>
44	<uint32 id="10510" name="MinCurrPxChgTime" presence="optional"><copy></copy></uint32>
45 -	
46 -	

Figure 2

# 3.2.6 Decoding overview

The FAST template contains the instructions to decode and reconstruct compressed message data into the FIX format and also supports repeating groups (sequences) that allow a single message to convey multiple instructions (i.e. book update, trade, high/low, etc.). Decoding process include following steps:



#### Figure 3

• Transport.

Client System receives encoded FAST message.

• Transfer decoding.

Transfer decoding is the initial step that converts data from the FAST 7-bit binary format. It includes:

- Identify template;
- Extract binary encoded bits;
- Map bits to fields per template.
- Field decoding.

Field decoding is the second part of the decompression process that reconstructs data values according to template-specified operations. Field decoding operations are assigned per field within the template; decoding reinstates data as indicated by the template.

• Build FIX message.

It includes:

- Decoding begins with the identification of the Pmap bit for each field.
- The encoded FAST 7-bit binary values are obtained.
- Then the encoded FAST 7-bit binary values are de-serialized based on the data type specified in the template.
- The decoder maintains the state of prior values for each field throughout decoding and applies them for fields having operators of Delta, Copy, or Increment.
- Obtain fully decoded values.
- Process FIX message.

# 3.2.7 Sample Template

		1 able 1
LLi ne #	Template Syntax	Use and Description
1	<template <="" id="6" name="X" th=""><th>Provides the template name and template identifier.</th></template>	Provides the template name and template identifier.
	xmlns="http://www.fixprotocol.org/ns/fast/td/1.1">	
2	<string id="35" name="MessageType"></string>	Field instruction for MessageType defined as a string with identifier = 35
	<constant value="X"></constant>	corresponding to the FIX tag number. MessageType has a constant field operator with
		a value of X which indicates the FIX message type—in this case Market Data
		Incremental Refresh.
3	<string id="1128" name="ApplVerID"><copy></copy></string>	Field instruction for ApplVerID defined as a string with an identifier = 1128
		corresponding to the FIX tag number. ApplVerID has a copy field operator.
4	<string id="49" name="SenderCompID"><copy></copy></string>	Field instruction for SenderCompID defined as a string with identifier = 49
		corresponding to the FIX tag number. SenderCompID has a copy field operator.
5	<uint32 id="34" name="MsgSeqNum"><increment></increment></uint32>	Field instruction for MsgSeqNum defined as an unsigned integer with identifier = 34
		corresponding to the FIX tag number. MsgSeqNum has an increment field operator.

6	<uint64 id="52" name="SendingTime"><copy></copy></uint64>	Field instruction for SendingTime defined as an unsigned integer and with identifier = 52 corresponding to the FIX tag number. SendingTime has a copy field operator.
7	  d="347"presence="optional"> <default></default>	Field instruction for MessageEncoding defined as a byte vector and with identifier = 347 corresponding to the FIX tag number. MessageEncoding has a default field operator.
8	<sequence name="GroupMDEntries"> <length id="268" name="NoMDEntries"></length></sequence>	Sequence instruction demarks the beginning of the MDEntries repeating group. The sequence includes a length field called 'NoMDEntries' that specifies the number of repeating groups present in the message.
9	<uint32 <br="" id="279" name="MDUpdateAction">presence="optional"&gt;&lt;<copy></copy></uint32>	Field instruction for MDUpdateAction defined as an unsigned integer and identifier = 279 corresponding to the FIX tag number. MDUpdateAction has a copy field operator.
10	<string <br="" id="269" name="MDEntryType">presence="optional"&gt;&lt;<copy></copy></string>	Field instruction for MDEntryType which is defined as a string and has an identifier = 269 which corresponds to the FIX tag number. MDEntryType has a copy field operator.
11	<bytevector <br="" id="278" name="MDEntryID">presence="optional"&gt;&lt;<copy></copy></bytevector>	Field instruction for MDEntryID which is defined as a byte vector and has an identifier = 278 which corresponds to the FIX tag number. MDEntryID has a copy field operator.
12	<bytevector <br="" id="55" name="Symbol">presence="optional"&gt;<copy></copy></bytevector>	Field instruction for Symbol which is defined as a byte vector and has an identifier = 55 which corresponds to the FIX tag number. Symbol has a copy field operator.
13	<int32 id="83" name="RptSeq" presence="optional"><copy></copy></int32>	Field instruction for RptSeq defined as a signed integer with identifier = 83 corresponding to the FIX tag number. RptSeq has a copy field operator.
14	<decimal <br="" id="270" name="MDEntryPx">presence="optional"&gt;<copy></copy></decimal>	Field instruction for MDEntryPx defined as a decimal with identifier = 270 corresponding to the FIX tag number. MDEntryPx has a copy field operator.
15	<decimal <br="" id="271" name="MDEntrySize">presence="optional"&gt;<copy></copy></decimal>	Field instruction for MDEntrySize defined as a decimal with identifier = 271 corresponding to the FIX tag number. MDEntrySize has a copy field operator.
16	<uint32 <br="" id="272" name="MDEntryDate">presence="optional"&gt;<copy></copy></uint32>	Field instruction for MDEntryDate defined as an unsigned integer and identifier = 272 corresponding to the FIX tag number. MDEntryDate has a copy field operator.
17	<uint32 <br="" id="273" name="MDEntryTime">presence="optional"&gt;<copy></copy></uint32>	Field instruction for MDEntryTime defined as an unsigned integer and identifier = 273 corresponding to the FIX tag number. MDEntryTime has a copy field operator.
18	 <bytevector <br="" name="TradingSessionID"></bytevector> id="336"presence="optional"> <copy></copy>	Field instruction for TradingSessionID which is defined as a byte vector and has an identifier = 336 which corresponds to the FIX tag number. TradingSessionID has a copy field operator.
19	<bytevector <br="" id="276" name="QuoteCondition">presence="optional"&gt;<copy></copy></bytevector>	Field instruction for QuoteCondition which is defined as a byte vector and has an identifier = 276 which corresponds to the FIX tag number. QuoteCondition has a copy field operator.

20	<bytevector <br="" id="277" name="TradeCondition">presence="optional"&gt;<copy></copy></bytevector>	Field instruction for TradeCondition which is defined as a byte vector and has an identifier = 277 which corresponds to the FIX tag number. TradeCondition has a copy field operator.
21	<bytevector <br="" name="OpenCloseSettlFlag">id="286"presence="optional"&gt;&lt;<opy></opy></bytevector>	Field instruction for OpenCloseSettlFlag which is defined as a byte vector and has an identifier = 286 which corresponds to the FIX tag number. OpenCloseSettlFlag has a copy field operator.
22	decimal name="NetChgPrevDay" id="451" presence="optional">< <copy></copy>	Field instruction for NetChgPrevDay defined as a decimal with identifier = 451 corresponding to the FIX tag number. NetChgPrevDay has a copy field operator.
23	<decimal <br="" name="AccruedInterestAmt">id="5384"presence="optional"&gt;&lt;<opy></opy></decimal>	Field instruction for AccruedInterestAmt defined as a decimal with identifier = 5384 corresponding to the FIX custom tag number. AccruedInterestAmt has a copy field operator.
24	<decimal <br="" id="5510" name="ChgFromWAPrice">presence="optional"&gt;&lt;<copy></copy></decimal>	Field instruction for ChgFromWAPrice defined as a decimal with identifier = 5510 corresponding to the FIX custom tag number. ChgFromWAPrice has a copy field operator.
25	<int32 <br="" id="6139" name="TotalNumOfTrades">presence="optional"&gt;&lt;<copy></copy></int32>	Field instruction for TotalNumOfTrades defined as a signed integer with identifier = 6139 corresponding to the FIX custom tag number. TotalNumOfTrades has a copy field operator.
26	<decimal <="" id="6143" name="TradeValue" td=""><td>Field instruction for TradeValue defined as a decimal with identifier = 6143</td></decimal>	Field instruction for TradeValue defined as a decimal with identifier = 6143
	presence="optional">< <copy></copy>	corresponding to the FIX custom tag number. TradeValue has a copy field operator.
27	<decimal id="236" name="Yield" presence="optional">&lt;<opy></opy></decimal>	Field instruction for Yield defined as a decimal with identifier = 236 corresponding to the FIX tag number. Yield has a copy field operator.
28	<int32 <br="" id="9168" name="OfferNbOr">presence="optional"&gt;<copy></copy></int32>	Field instruction for OfferNbOr defined as a signed integer with identifier = 9168 corresponding to the FIX custom tag number. OfferNbOr has a copy field operator.
29	<int32 id="9169" name="BidNbOr" presence="optional"><copy></copy></int32>	Field instruction for BidNbOr defined as a signed integer with identifier = 9169 corresponding to the FIX custom tag number. BidNbOr has a copy field operator.
30	<string <br="" id="10504" name="OrderSide">presence="optional"&gt;<copy></copy></string>	Field instruction for OrderSide defined as a string with an identifier = 10504. OrderSide has a copy field operator.
31	<pre><string <="" id="10505" name="OrderStatus" pre=""></string></pre>	Field instruction for OrderStatus defined as a string with an identifier = 10505.
	presence="optional">< <copy></copy>	OrderStatus has a copy field operator.
32	<pre><decimal <="" id="10509" name="MinCurrPx" pre=""></decimal></pre>	Field instruction for MinCurrPx defined as a decimal with identifier = 10509.
	presence="optional">< <copy></copy>	MinCurrPx has a copy field operator.
33	<uint32 <br="" name="MinCurrPxChgTime">id="10510"presence="optional"&gt;&lt;<opy></opy></uint32>	Field instruction for MinCurrPxChgTime defined as an unsigned integer and identifier = 10510. MinCurrPxChgTime has a copy field operator.

# 3.3.Data Feeds

The use of incremental FIX market data messaging in combination with FAST compression produces highly optimized feeds which are distributed in UDP channels. Each Feed is transferred over separate multicast-address. Feeds have the following structure:

○ OrderBook Feeds

- OrderBook Feed A
- OrderBook Feed B
- o Statistics Feeds
  - Statistics Feed A
  - Statistics Feed B

 $\circ$  Orders Feeds

- Orders Feed A
- Orders Feed B

 $\circ$  Trades Feeds

- Trades Feed A
- Trades Feed B

o Instrument Status Feeds

- Instrument Status Feed A
- Instrument Status Feed B

 $\circ$  Instruments Feeds

- Instruments Definitions Feed A
- Instruments Definitions Feed B

In Feeds A and B the equal market data information is sent. It provides low probability of packets loss, and reduce the need in recovery processes.

# 3.3.1 Instruments Feed

Instruments Definitions Feed A/B provides the security main parameters in a Security Definition (d) message and changes to the definition and/or identity of the security. In this feeds FIX messages encoded to FAST are sent repeatedly with fixed time interval. One FIX message contains information about one security.

Message example:

8 = FIXT.1.1 | 9 = 400 | 35 = d | 1128 = 9 | 34 = 1551 | 460 = 5 | 423 = 2 | 911 = 1572 | 49 = MOEX | 55 = VRSBP | 48 = RU000A0DPG75 | 22 = 4 | 461 = EPXXXX | 167 = PS | 1000 | 1000 | 1000 | 1000 | 1000 | 1000 | 1000 | 1000 | 1000 | 1000 | 1000 | 1000 | 1000 | 1000 | 1000 | 1000 | 1000 | 1000 | 1000 | 1000 | 1000 | 1000 | 1000 | 1000 | 1000 | 1000 | 1000 | 1000 | 1000 | 1000 | 1000 | 1000 | 1000 | 1000 | 1000 | 1000 | 1000 | 1000 | 1000 | 1000 | 1000 | 1000 | 1000 | 1000 | 1000 | 1000 | 1000 | 1000 | 1000 | 1000 | 1000 | 1000 | 1000 | 1000 | 1000 | 1000 | 1000 | 1000 | 1000 | 1000 | 1000 | 1000 | 1000 | 1000 | 1000 | 1000 | 1000 | 1000 | 1000 | 1000 | 1000 | 1000 | 1000 | 1000 | 1000 | 1000 | 1000 | 1000 | 1000 | 1000 | 1000 | 1000 | 1000 | 1000 | 1000 | 1000 | 1000 | 1000 | 1000 | 1000 | 1000 | 1000 | 1000 | 1000 | 1000 | 1000 | 1000 | 1000 | 1000 | 1000 | 1000 | 1000 | 1000 | 1000 | 1000 | 1000 | 1000 | 1000 | 1000 | 1000 | 1000 | 1000 | 1000 | 1000 | 1000 | 1000 | 1000 | 1000 | 1000 | 1000 | 1000 | 1000 | 1000 | 1000 | 1000 | 1000 | 1000 | 1000 | 1000 | 1000 | 1000 | 1000 | 1000 | 1000 | 1000 | 1000 | 1000 | 1000 | 1000 | 1000 | 1000 | 1000 | 1000 | 1000 | 1000 | 1000 | 1000 | 1000 | 1000 | 1000 | 1000 | 1000 | 1000 | 1000 | 1000 | 1000 | 1000 | 1000 | 1000 | 1000 | 1000 | 1000 | 1000 | 1000 | 1000 | 1000 | 1000 | 1000 | 1000 | 1000 | 1000 | 1000 | 1000 | 1000 | 1000 | 1000 | 1000 | 1000 | 1000 | 1000 | 1000 | 1000 | 1000 | 1000 | 1000 | 1000 | 1000 | 1000 | 1000 | 1000 | 1000 | 1000 | 1000 | 1000 | 1000 | 1000 | 1000 | 1000 | 1000 | 1000 | 1000 | 1000 | 1000 | 1000 | 1000 | 1000 | 1000 | 1000 | 1000 | 1000 | 1000 | 1000 | 1000 | 1000 | 1000 | 1000 | 1000 | 1000 | 1000 | 1000 | 1000 | 1000 | 1000 | 1000 | 1000 | 1000 | 1000 | 1000 | 1000 | 1000 | 1000 | 1000 | 1000 | 1000 | 1000 | 1000 | 1000 | 1000 | 1000 | 1000 | 1000 | 1000 | 1000 | 1000 | 1000 | 1000 | 1000 | 1000 | 1000 | 1000 | 1000 | 1000 | 1000 | 1000 | 1000 | 1000 | 1000 | 1000 | 1000 | 1000 | 1000 | 1000 | 1000 | 1000 | 1000 | 1000 | 1000 | 1000

107=Voronezh EnergoSbyt.Comp(pref)|15=RUB|120=RUB|5217=2-01-55029-

E|5385=FOND|969=0.001|5508=0.4|7595=18716678|350=54|351="Воронеж.энергосб.комп"ОАО

 $a\pi | 5382 = 20 | 5383 = Bopoh \\ \exists hC \\ \delta \pi | 52 = 2011050308 \\ : 29 \\ : 32.968 | 870 = 2 | 871 = 27 | 872 = 3 | 871 = 8 | 872 = 0 | 1310 = 1 | 561 = 1 | 1309 = 1 | 336 = SMAL | 10 = 000 | 1000 | 1000 | 1000 | 1000 | 1000 | 1000 | 1000 | 1000 | 1000 | 1000 | 1000 | 1000 | 1000 | 1000 | 1000 | 1000 | 1000 | 1000 | 1000 | 1000 | 1000 | 1000 | 1000 | 1000 | 1000 | 1000 | 1000 | 1000 | 1000 | 1000 | 1000 | 1000 | 1000 | 1000 | 1000 | 1000 | 1000 | 1000 | 1000 | 1000 | 1000 | 1000 | 1000 | 1000 | 1000 | 1000 | 1000 | 1000 | 1000 | 1000 | 1000 | 1000 | 1000 | 1000 | 1000 | 1000 | 1000 | 1000 | 1000 | 1000 | 1000 | 1000 | 1000 | 1000 | 1000 | 1000 | 1000 | 1000 | 1000 | 1000 | 1000 | 1000 | 1000 | 1000 | 1000 | 1000 | 1000 | 1000 | 1000 | 1000 | 1000 | 1000 | 1000 | 1000 | 1000 | 1000 | 1000 | 1000 | 1000 | 1000 | 1000 | 1000 | 1000 | 1000 | 1000 | 1000 | 1000 | 1000 | 1000 | 1000 | 1000 | 1000 | 1000 | 1000 | 1000 | 1000 | 1000 | 1000 | 1000 | 1000 | 1000 | 1000 | 1000 | 1000 | 1000 | 1000 | 1000 | 1000 | 1000 | 1000 | 1000 | 1000 | 1000 | 1000 | 1000 | 1000 | 1000 | 1000 | 1000 | 1000 | 1000 | 1000 | 1000 | 1000 | 1000 | 1000 | 1000 | 1000 | 1000 | 1000 | 1000 | 1000 | 1000 | 1000 | 1000 | 1000 | 1000 | 1000 | 1000 | 1000 | 1000 | 1000 | 1000 | 1000 | 1000 | 1000 | 1000 | 1000 | 1000 | 1000 | 1000 | 1000 | 1000 | 1000 | 1000 | 1000 | 1000 | 1000 | 1000 | 1000 | 1000 | 1000 | 1000 | 1000 | 1000 | 1000 | 1000 | 1000 | 1000 | 1000 | 1000 | 1000 | 1000 | 1000 | 1000 | 1000 | 1000 | 1000 | 1000 | 1000 | 1000 | 1000 | 1000 | 1000 | 1000 | 1000 | 1000 | 1000 | 1000 | 1000 | 1000 | 1000 | 1000 | 1000 | 1000 | 1000 | 1000 | 1000 | 1000 | 1000 | 1000 | 1000 | 1000 | 1000 | 1000 | 1000 | 1000 | 1000 | 1000 | 1000 | 1000 | 1000 | 1000 | 1000 | 1000 | 1000 | 1000 | 1000 | 1000 | 1000 | 1000 | 1000 | 1000 | 1000 | 1000 | 1000 | 1000 | 1000 | 1000 | 1000 | 1000 | 1000 | 1000 | 1000 | 1000 | 1000 | 1000 | 1000 | 1000 | 1000 | 1000 | 1000 | 1000 | 1000 | 1000 | 1000 | 1000 | 1000 | 1000 | 1000 | 1000 | 1000 | 1000 | 1000 | 1000 | 1$ 

Note: each security symbol (55) may be traded in several trading boards that differ by rules. Tag 336 indicates <Board>. There may be multiple different Board values for each security symbol. Please treat each combination of tags 55 and 336 in Security definition as a separate entity with separate stream of market data updates.

# 3.3.2 OrderBook, Market Statistics, Orders, and Trades Feeds

The following market data is also distributed in separate feeds:

• OrderBook Feed A/B – changes in aggregated ORDERBOOK table.

There are three data blocks included in OrderBook feeds:

1. *Add* - create/insert a new price at a specified price level (MDUpdateAction(279) =0);

2. Change – change the quantity for a price at a specified price level (MDUpdateAction (279) =

1);

3. *Delete* - remove a price at a specified price level (MDUpdateAction (279) = 2).

All data blocks are issued for a specified entry type MDEntryType (269) = '0' (Bid), '1' (Offer), 'J' (Empty book).

• Statistics Feed A/B – market statistics, changes in SECURITIES table.

Statistics Feeds also include Add, Change, and Delete blocks. Entry types are:

'0' (Bid);

'1' (Offer);

- '2' (Last Trade in Market statistics feed);
- '3' (Index Value);
- '4' (Opening Price);
- '5' (Closing Price);
- '7' (Trading Session High Price);
- '8' (Trading Session Low Price);
- '9' (Trading Session VWAP Price);
- 'A' (Imbalance)
- 'B' (Trade Volume, expressed in number of securities);
- 'J' (Empty book);
- 'N' (Session high bid);

'O' (Session low offer);

'Q' (Auction Clearing Price);

'W'(Closing auction price);

'c'(Closing auction volume);

'e'(Prevention of uncovered trading for security)

'f' (Volume of buy market orders in closing auction);

'g'(Volume of sell market orders in closing auction);

'i' (Last bid price);

'j' (Last offer price);

'h' (Open period price);

'k' (Close period price);

'l' (Market price 2); on FX market - FX fixing price as calculated between 11:59 and 12:00 Moscow time.

'm' (Market price); on FX market - FX fixing price

'o' (Official open price);

'p' (Official current price);

'q' (admitted quote); On FX market: international FX fixing price

'r' (Official close price);

'v' (Total bid volume);

'w' (Total offer volume);

's' (Dark pool Auction price)

'x' (Dark Pool Auction

volume)

y'(Accrued interest amount per the unit of security at current date, expressed in rubles)

'u' (Duration);.

- Orders Feed A/B changes in ORDERS table.
   Orders Feeds also include Add, Change, and Delete blocks. Entry types are: '0' (Bid), '1' (Offer), 'J' (Empty book)
- Trades Feed A/B changes in TRADES table.

Trades Feeds include only Add block (MDUpdateAction(279) =0) and custom entry type MDEntryType (269) = 'z' (Trade List). 'J' – no trades per instrument.

The data is transmitted in a form of FIX-messages Market Data – Incremental Refresh (X) encoded into FAST format. Each message can include the updates of several financial instruments.

• Instrument Status feeds A/B – changes in security trading status which are published as Security Status (35=f) messages.

#### 3.3.3 Market Recovery Feeds

Each Market Recovery feed (OrderBook, Statistics, Orders, Trades, Instrument Status) sends the Market Data Snapshot / Full Refresh (MsgType (35) = W) messages encoded to FAST. Each message contains the information about one security. Information in Market Data Snapshot / Full Refresh message includes status of the connection with the market (TradSesStatus (340) tag) and changes in status of a security (MDSecurityTradingStatus (1682) tag).

Market Recovery feeds should be used for recovery purposes only. Once the client system has retrieved recovery data, it recommended stopping listening to the Market Recovery feeds.

#### 3.3.4 Trading Session Status and HeartBeat messages

Trading Session Status (h) message is used to represent connection status with appropriate MOEX market. When status of connection changed this message is sent into UDP channel.

If no updates are produced or in pauses between that snapshot cycles UDP multicast feeds publish HeartBeat messages with period of one second.

Trading Session Status and HeartBeat messages increment the feed message sequence number counter (34).

#### 3.3.5 TCP Replay

The TCP replay component allows requesting a replay of a set of messages already published in one of UDP Channels.

The request is submitted by FIX Market Data Request message (35=V) with a range of sequence numbers and UDP Channel identifier.

After establishing TCP-session, client should send the FIX Logon message, always with sequence number 1. It is strongly recommended to use SenderCompID strings that allow client identification at firm level. When requesting the lost data client should specify the channel ID. Channel IDs can be found in MOEX Market Data Multicast FIX/FAST Platform configuration file available on ftp. They are OLR (for Order List feed), OBR (for OrderBook feed), TLR (for Trade List feed), MSR (for Market Statistics feed), ISF (Instrument Status feed).

Only single data request is allowed per TCP/FIX session. After processing the request, the server sends requested FAST messages as tcp data stream. The length of the message in TCP stream can be found in 4-bytes number before each message being transmitted:

Message length	PMAP	Template ID	Message	
4 bytes	N bytes		N bytes	

After sending all data the server initiates termination of session by sending FAST encoded Logout message and then waits for FIX Logout reply. After receiving reply the TCP connection is closed. It is an abnormal condition is client does not send confirming Logout within timeout period.

TCP Replay should be used in case of dropping small numbers of messages in both feed copies.

To limit the server load and network utilization by tcp replay traffic, the following technical limitations and policies are applied:

- Number or requested messages is limited. An attempt to request more messages will be rejected and followed by immediate logout message
- Number of simultaneous TCP sessions per source IP address is limited. An attempt to establish more TCP sessions is rejected 
   Number of TCP connections per day per source IP address is limited. Connection attempts after exceeding the limit are rejected 
   Total number of simultaneous TCP sessions is limited. Extra sessions are rejected.
- Limited waiting time for request and logout is applied. The session is terminated if waiting timeout is exceeded.

Effective numeric values can be found in the TCP\_Replay\_Limits.pdf file located at <u>ftp://ftp.moex.com/pub/FAST/ASTS/config/</u> folder.

#### 3.4.Recovery

MOEX Market Data Multicast FIX/FAST Platform disseminates Market Data in all feeds over two UDP subfeeds: Feed A and Feed B. In Feeds A and B the identical messages are sent. It lowers the probability of packets loss and provides the first level of protection against missed messages.

Sometimes, messages may be missed on both feeds, requiring a recovery process to take place. Message loss can be detected using the FIX message sequence numbers (tag MsgSeqNum (34)), which are also found in the Preamble. The message sequence number is an incrementing number; therefore, if a gap is detected between messages in the tag MsgSeqNum (34) value, or the Preamble sequence number, this indicates a message has been missed. In addition, tag RptSeq (83) can be used to detect a gap between the messages at the instrument level. In this case client system should assume that market data maintained in it is no longer correct and should be synchronized to the latest state using one of the recovery mechanisms.

MOEX Market Data Multicast FIX/FAST Platform offers several options for recovering missed messages and synchronizing client system to the latest state. Market Recovery process together with Instruments Replay Feed is the recommended mechanism for recovery. TCP Replay provides less performance mechanism which is recommended only for emergency recovering of a small amount of lost messages when other mechanisms cannot be used for some reason. Instrument level sequencing and natural refresh can be utilized to supplement the recovery process. Notes:

- We strongly recommend that client systems process both the A and B Incremental UDP feeds. UDP Feed A and UDP Feed B provide the first level of protection against missed messages.
- We recommend Market Recovery as a primary recovery option.

#### 3.4.1 Market Recovery Overview

This recovery method is preferable to use for a large-scale data recovery and for late joiners. Recovery feeds contains Market Data - Snapshot/Full Refresh (W) messages.

The sequence number (LastMsgSeqNumProcessed(369)) in the Market Data - Snapshot/Full Refresh (W) message corresponds to the sequence number (MsgSeqNum(34)) of the last Market Data - Incremental Refresh (X) message of a given instrument in the corresponding feed. Note that these values are **different** for different instruments.

Instrument level sequence number (RptSeq(83)) in Market Data - Snapshot/Full Refresh (W) message correspond to the sequence number (RptSeq(83)) in the MDEntry from the last Market Data - Incremental Refresh (X) message. Thus tag MsgSeqNum(34) shows the gap at the messages level, tag RptSeq(83) shows the gap at the instrument level.

After value of RptSeq(83) tag from Market Data - Incremental Refresh (X) becomes more than value of RptSeq(83) tag from Market Data - Incremental Refresh (X), market data becomes in sync with market.

After value of MsgSeqNum(34) from Market Data - Incremental Refresh (X) message becomes more than value of tag LastMsgSeqNumProcessed(369) from Market Data - Snapshot/Full Refresh (W) message for a given instrument, market data becomes for this instrument becomes in sync with market.

Message sequence numbers start from #1 in Market Data - Snapshot/Full Refresh (W) messages in each cycle.

First Market Data - Snapshot/Full Refresh (W) message in a set of messages for an instrument in Recovery Feeds is marked by tag RouteFirst (7944)=Y.

Last Market Data - Snapshot/Full Refresh (W) message in a set of messages for an instrument in Recovery Feeds is marked by tag LastFragment (893) = Y. So the snapshot is considered as obtained as soon as the message with tag LastFragment (893) = Y is received.

Clients should keep queuing a real-time data until all missed data is recovered. The recovered data should be applied prior to the queued data. The steps during Recovery process corresponds to the steps 4 - 7 from point 2.2.

Since clients have retrieved recovery data, it is recommended to stop listening Market Recovery feeds.

# 3.4.2 Recovering Data – Process

The recovering data process should be applied to affected feeds only. Unaffected feeds can be processed as usual. The process can follow two paths: queuing current data while recovering or processing current data while recovering.

# 3.4.2.1.1. Queuing

This process implies the queuing the Incremental Market Data from Incremental Feeds while receiving Market Data Snapshots from Recovery Feeds. In order to avoid an excessive number of queued messages, it is recommended to process snapshots and apply the applicable incremental feed as the snapshots arrive.

- 1. Identify Feed(s) in which the client system is out of sync.
- 2. Listen to and queue the Incremental Market Data from the affected Feed(s).
- 3. Listen to the Market Recovery Feed corresponding to the affected Incremental Feed(s), receive and apply snapshots.
- 4. Verify that all snapshots have been received for a given Market Recovery feed, using one of the following approaches:
  - a. Message sequence numbers in each loop of snapshots start from 1. So to determine the end of the loop one can wait until the next message with 34-MsgSeqNum = 1 arrives.
  - b. Snapshots in the Recovery Feeds are sent in the same order as Security Definitions in Instruments Feed. Tag 7944 RouteFirst marks the first message in a set of messages forming snapshot per instrument. Tag 893-LastFragment in the W-message indicates whether it is the last fragment in a set of messages forming snapshot per instrument. Receiving all messages per instrument from tag 7944=Y to 893=Y ensures getting full snapshot for the instrument.
- 5. Apply all queued incremental data in the sequence, where
  - a. tag 34-MsgSeqNum (or the Preamble sequence number) is greater than the lowest value for tag 369-LastMsgSeqNumProcessed for a given instrument;

OR

- b. tag 83-RptSeq from the Market Data Incremental Refresh (X) message is greater than the lowest value for tag 83-RptSeq from the Market Recovery feed for a given instrument.
- 6. Continue normal processing

# 3.4.2.1.2. Concurrent Processing

This process implies the possibility to resume normal processing of an instrument while other affected instruments are still being recovered.

- 1. Identify Feed(s) in which the client system is out of sync.
- 2. Listen to the Incremental Market Data from the affected Feed(s) and optionally attempt a natural refresh.
- 3. Listen to the Market Recovery Feed corresponding to the affected Incremental Feed(s)
- 4. 4. For each instrument:
  - a. compare tag 369-LastMsgSeqNumProcessed on the Market Recovery feed to tag 34-MsgSeqNum (or the Preamble sequence number) on the Incremental Market Data feed and verify that the value for tag 34-MsgSeqNum is not lower;
- OR
- b. compare tag 83-RptSeq on the Market Recovery feed to tag 83-RptSeq on the Incremental Market Data feed and verify that the value for tag 83-RptSeq on the Incremental Market Data feed is not lower.
- 5. Continue normal processing

# 3.4.2.1.3. Instrument Level Sequencing

Market Data Incremental Refresh messages contain instrument sequence numbers (tag 83-RptSeq), in addition to message sequence numbers (tag 34-MsgSeqNum). Every repeating group instance of a market data entry contains an incremental sequence number (tag 83-RptSeq) that is associated with the instrument for which the data is present in the block.

Client systems can keep track of the instrument sequence number (tag 83-RptSeq) for every instrument by inspecting incoming data and determin whether there is a gap in the instrument sequence number.

- If there is a gap in the instrument sequence number, it indicates that data was missed for the instrument when message loss occurred.
- If there is no gap, the data can be used immediately, and it also indicates that the book for this instrument still has a correct, current state.

# 3.4.2.1.4. Natural Refresh

The client system must track the state of the book at all times with the FIX Market Data Incremental Refresh messages. It is possible, though not guaranteed, that a set of these book update messages can be used to construct the current, correct state of a book without prior book state knowledge. This process is called Natural Refresh. Prior to the beginning of a natural refresh, the entire book should be emptied. Natural refresh assumes no prior knowledge of a book state. Natural Refresh works best for aggregated orderbook feed and for highly liquid securities.

#### 3.4.3 TCP Replay

If market data from OrderBook, Statistics, Orders, and Trades Feeds was missed, it can be recovered over the TCP historical replay component using the sequence number range. TCP Replay is a low performance recovery option and should be only used if other options are unavailable or for a small-scale data recovery. A number of messages which can be requested by client during TCP connection are limited.

TCP replay include the following:

- 1. Establish TCP connection with MOEX Market Data Multicast.
- 2. Send FIX Logon(A) message with sequence number 1 to the server. After successful authorization the server sends the FAST-encoded Logon(A) message.
- 3. Send Market Data Request (V) message with:
  - a. Tag ApplID (1180) the channel ID (as specified in a server configuration file available on ftp: OLR, OBR, TLR, or MSR).
  - b. Range of sequence numbers ApplBegSeqNum(1182) and ApplEndSeqNum (1183) tags.

The server processes only a single valid Market Data Request (V). If the request is correct, the server sends FAST messages according to requested sequence numbers.

After server responses, the server sends FAST Logout (5) message.

If the request is incorrect, the server sends FAST Logout (5) message with reject reason.

If no request is received within maximum waiting interval, then the server sends FAST Logout (5) message with logout reason

After sending Logout message the server waits for confirming logout.

TCP connection is closed after receiving confirming logout or after maximum waiting time is reached.

Note: closing connection without sending confirming logout is considered as abnormal situation.

# 4. FIX Message Specification

This part contains the description of FIX 5.0 SP2 protocol messages, component blocks and fields which are supported by MOEX Market Data Multicast.

This specification is based on FIX 5.0 SP2 standard for application-level messages, FIXT 1.1 for session-level messages (<u>http://fixprotocol.org/</u>) and adapted to MOEX's purposes. It's assumed that users have basic knowledge about FIX standard.

Only messages, component blocks and fields which are described in this document are supported by MOEX Market Data Multicast. Note that all fields which are required or conditionally required by FIX 5.0 SP2 standard but absent in MOEX Interface specification are optional and *will be ignored by MOEX*. All field values which are valid according to FIX 5.0 SP2 standard but aren't described in this document will be considered as invalid and incoming messages with such values will be rejected.

# **4.1.FIX Component Blocks**

### 4.1.1 Standard Message Header

				1	Table
Tag	Field name	Req'd	Туре	Valid values	Comments
35	MsgType	Y	String (10)		Defines message type. Always unencrypted, should be the third tag in the message.
1128	AppVerID	Y	String (1)	'9' (FIX50SP2)	Specifies the service pack release being applied for application-level messages. Always unencrypted.
49 56	SenderCompID TargetCompID	Y Y	String (12) String		<ul> <li>Assigned value used to identify the firm sending a message.</li> <li>Always unencrypted.</li> <li>If this message is sent to MOEX TCP replay server, SenderCompID may contain an arbitrary string.</li> <li>Assigned value used to identify a receiving firm.</li> <li>Always unencrypted.</li> <li>If this message is sent from MOEX, then it will contain USERID assigned to a trader by MOEX.</li> <li>If this message is sent to MOEX, then it should contain the MOEX server identifier. This parameter is given by MOEX</li> </ul>
34	MsgSeqNum	Y	SeqNum		Integer message sequence number.
52	SendingTime	Y	UTCTimestamp		Time of message transmission (expressed in UTC). YYYYMMDD-HH:MM:SS.sss

347	MessageEncoding	N	String(11)	'UTF-8' (Unicode)	Type of message encoding (non-ASCII characters). Required if any "Encoding" fields are used except ASCII

# 4.1.2 Standard Message Trailer

Tag	Field name	Req'd	Туре	Valid values	Comments
10	CheckSum	Y	String(3)		Three byte, simple checksum. Always unencrypted, always last field in message.

# 4.1.3 Instrument

					Table
Tag	Field name	Req'd	Туре	Valid values	Comments
55	Symbol	Y	String(12)		Ticker symbol. The MOEX internal instrument identifier, SecCode. Note: an instrument with a given SecCode may be traded in several trading boards (SecBoard). You should use each Symbol (55)+TradingSessionID (336) combination as an individual security with its own order book and list of trades.
48	SecurityID	N	String		Security identifier value of SecurityIDSource (22) type. (for example CUSIP, SEDOL, ISIN etc).
22	SecurityIDSource	N	String	'4' (ISIN)	Identifies class or source of the SecurityID (48) value. Field is obligatory if Security ID (48) is specified.

Table 4

460	Product	N	int	'3' (CORPORATE); '4' (CURRENCY); '5' (EQUITY); '6' (GOVERNMENT); '7' (INDEX); '10' (MORTGAGE) '11' (MUNICIPAL); '12' (OTHER); '13' (FINANCING).	Indicates the type of product the security is associated with.
461	CFICode	N	String		Indicates the type of security using ISO 10962 standard, Classification of Financial Instruments (CFI code) values.
167	SecurityType	N	String	'CORP' (Corporate Bond); 'FOR' (Foreign Exchange Contract); 'CS' (Common Stock); 'PS' (Preferred Stock); 'EUSOV' (Euro Sovereigns);' 'BN' Bank Notes; 'MF' Mutual Fund 'MLEG' (Multileg Instrument); 'MUNI' (Municipal bonds); 'RDR' – (Russian depositary receipt) 'ETF' – (Exchange traded fund); 'COFP' (Certificate Of Participation): 'XCN' (Extended Comm Note); 'STRUCT' (Structured Notes); 'WAR' (Warrant)	Indicates type of security.
541	MaturityDate	N	LocalMktDate		Maturity date for bonds
224	CouponPayment Date	N	LocalMktDate		Date interest is to be paid.
223	CouponRate	N	Percentage		The interest rate
107	SecurityDesc	N	String		Security description. This tag contains security description in English on MOEX.
350	EncodedSecurity DescLen	N	Length		Byte length of encoded (non-ASCII characters)EncodedSecurityDesc (351) field.

351	EncodedSecurity Desc	N	data	Russian language (non-ASCII characters) name for the security. Encoded format is specified via the MessageEncoding (347) field. If used, the ASCII (English) representation should also be specified in the SecurityDesc (107) field.
5217	StateSecurityID	N	String	State Securities Identification Number.
5382	EncodedShortSec urityDescLen	N	Length	Byte length of encoded (non-ASCII characters) EncodedShortSecurityDesc (5383) field.
5383	EncodedShortSec urityDesc	N	data	Short (non-ASCII characters) security name in Russian language. Field encoding format specified via the MessageEncoding (347) field. in message header.
5556	BaseSwapPx	Ν	Price	Base SWAP price.
5558	BuyBackPx	N	Price	Buy back price. Early redemption buyback price for bonds. If it is defined, the field BuyBackDate must be filled. If defined, yield calculation is based on this date and price.
5559	BuyBackDate	N	LocalMktDate	Buy back date. Early redemption of bonds Buyback date. If it is defined, yield calculation is based on this date.

# 4.1.4 Instrument Extension

Tag	Field name	Req'd	Туре	Valid values	Comments
870	NoInstrAttrib	N	NumInGroup		Number of repeating InstrAttribType (871) entries.
=> 871	InstrAttribType	N	int	'8' (Coupon period); '27' (Instrument Price Precision).	The code to represent the type of instrument attribute. Required if NoInstrAttrib (870) > 0.
=> 872	InstrAttribValue	N	String		Attribute value appropriate to the InstrAttribType (871) field.

# 4.1.5 Market Segment

Table 6

Tag	Field name	Req'd	Туре	Valid values	Comments
1310	NoMarketSegme nts	N	NumInGroup		Number of Market Segments on which a security may be traded.
=> 561	RoundLot	Ν	Qty		The trading lot size of a security.
=> 1309	NoTradingSessio nRules	N	NumInGroup		Allows trading rules to be expressed by trading session.
=> => 336	TradingSessionI D	Ν	String(4)		Identifier for Trading Session. Used to represent SECBOARD. Note: an instrument with a given SecCode may be traded in several trading boards (SecBoard). You should use each Symbol (55)+TradingSessionID (336) combination as an individual security with its own order book and list of trades.
=> => 625	TradingSessionS ubID	Ν	String	<ul> <li>NA – No trading</li> <li>O – Opening period</li> <li>S - Opening auction period</li> <li>C – Closing period</li> <li>N – Normal trading period</li> <li>L – Closing auction period</li> <li>I – Discrete auction period</li> <li>D – Dark pool auction period</li> <li>E – Trading at the closing auction price period</li> </ul>	<ul> <li>Indicates the trading period Notes:</li> <li>Period is empty before the trading start and after the trading is closed.</li> <li>Switching between periods typically involves a short stop in trading, in which the period is not defined (625=NA)</li> <li>The sequence and schedule of periods depends on board code and on market conditions as defined by the Exchange Trading rules.</li> <li>Period value of this component block indicates a period that is running at the start of Security definition publishing cycle. Security status updates that come after Security definitions publishing cycle start should replace tag 625 values from Security definitions feed.</li> </ul>
=> => 326	SecurityTrading Status	N	int	<ul> <li>18 – Not available for trading</li> <li>118 – Opening period</li> <li>119 - Opening auction period</li> <li>18 – Trading closed</li> </ul>	Trading status for a security Notes: • a break in any period is indicated by 326=2 and period

				<ul> <li>103 – Closing period</li> <li>2 – Break in trading</li> <li>17 – Normal trading</li> <li>102 – Closing auction</li> <li>106 – Dark pool auction</li> <li>107 – Discrete auction</li> <li>120 – Trading at Closing auction price</li> </ul>	<ul> <li>identifier in tag 625.</li> <li>Not available for trading and Trading Closed are different technological states in the Trading system. However they both disable trading activity and thus have equal values of tag 326.</li> <li>Trading status value of this component block indicates a trading statsus that existed at the start of Security definition publishing cycle. Security status updates that come after Security definitions publishing cycle start should replace tag 625 values from Security definitions feed.</li> </ul>
=>=>9680	OrderNote	N	Char		Level of listing

### 4.2.FIX Session-Level Messages

#### 4.2.1 Logon (A)

Logon message from customer to MOEX:

					Table 7
Tag	Field name	Req'd	Туре	Valid values	Comments
<standa< td=""><td>rd Message Header&gt;</td><td>Y</td><td></td><td></td><td>MsgType = 'A'</td></standa<>	rd Message Header>	Y			MsgType = 'A'
553	Username	Y*	String		Userid or username.
554	Password	Y*	String		User password.
1137	DefaultApplVerID	Y	String	'9' (FIX50SP2)	Specifies the service pack release being applied, by default, to message at the session level.

Note: it is strongly recommended to identify your firm via meaningful string in SenderCompID field of a standard message header in FIX TCP replay sessions.

Logon message from MOEX to customer:

					Table 8
Tag	Field name	Req'd	Туре	Valid values	Comments
<standar< td=""><td>rd Message Header&gt;</td><td>Y</td><td></td><td></td><td>MsgType = 'A'</td></standar<>	rd Message Header>	Y			MsgType = 'A'
108	HeartBtInt	Y	int		Heartbeat interval (seconds).
1137	DefaultApplVerID	Y	String	'9' (FIX50SP2)	Specifies the service pack release being applied, by default, to message at the session level.

#### 4.2.2 Logout (5)

Tag	Field name	Req'd	Туре	Valid values	Comments
<standar< td=""><td>rd Message Header&gt;</td><td>Y</td><td></td><td></td><td>MsgType = '5'</td></standar<>	rd Message Header>	Y			MsgType = '5'
58	Text	N	String		Logout reason.

#### 4.2.3 Heartbeat (0)

	1	1			
Tag	Field name	Req'd	Туре	Valid values	Comments
<standa< td=""><td>ard Message Header&gt;</td><td>Y</td><td></td><td></td><td>MsgType = '0'</td></standa<>	ard Message Header>	Y			MsgType = '0'

Table 9

# 4.3. FIX Application-Level Messages

### **4.3.1 Security Definition (d)**

	1	1			
Tag	Field name	Req'd	Туре	Valid values	Comments
<standa< td=""><td>rd Message Header&gt;</td><td>Y</td><td></td><td></td><td>MsgType = 'd'</td></standa<>	rd Message Header>	Y			MsgType = 'd'
911	TotNumReports	Y	int		Total number of Security Definition messages in a cycle.
compon <instrur< td=""><td>ent block nent&gt;</td><td>Y</td><td></td><td></td><td>The <instrument> component block contains all the fields commonly used to describe a security or instrument.</instrument></td></instrur<>	ent block nent>	Y			The <instrument> component block contains all the fields commonly used to describe a security or instrument.</instrument>
-	ent block nent Extension>	N			The <instrumentextension> component block identifies additional security attributes that are more commonly found for Fixed Income securities.</instrumentextension>
15	Currency	N	Currency		Identifies currency used for price.
compon Segmen	ent block <market< td=""><td>N</td><td></td><td></td><td>Contains all the security details related to listing and trading the security, including its trading status and trading period as they were at the start of Security Definitions publishing cycle. This allows late joiners to get current security trading state if they have missed earlier Security status (35=f) messages.</td></market<>	N			Contains all the security details related to listing and trading the security, including its trading status and trading period as they were at the start of Security Definitions publishing cycle. This allows late joiners to get current security trading state if they have missed earlier Security status (35=f) messages.
120	SettlCurrency	N	Currency		Currency code of settlement denomination.
423	РгісеТуре	N	int	'1' (Percentage); '2' (Per unit).	Code to represent the price type. Note: for REPO with CCP this tag value is 1, but indicates the REPO rate, not the price of underlying security (bond or share)
64	SettlDate	N*	LocalMktDate		Specific date of trade settlement (SettlementDate) in YYYYMMDD format For Equities and FX in orders driven market: indicates settlement date For Equities in quote driven market (negotiated): indicates default settlement date. Actual date may vary and is indicated for each trade in the Trade List feed For FX swaps: indicates settlement date for reverse trade.

5385	MarketCode	N	String	Code of the market where instrument is traded. Note: MarketCode indicates a group of trading boards (SECBOARDS) with similar trading rules. MarketCode value may coincide with <market> value of tag 335 but have a different purpose.</market>
969	MinPriceIncre ment	N	float	Minimum price increase for a given exchange-traded Instrument.
5508	FaceValue	N	Amt	Face value of security.
5850	OrigIssueAmt	N	Int	Number of placed securities in the issue
7595	NoSharesIssued	N	Qty	The number of issued shares.
9119	SettlFixingDate	N	Date	The record date for shareholders
9982	DividendNetPx	N	Numeric	Dividends, in the currency of payments
9696	QuoteText	N	Char	Comments

#### 4.3.2 Security Status (f)

Security Status messages indicate the changes in the current Trading status and period for a security. Starting from Version 4.0, Security Status messages are published in a separate ISF channel.

Note: to get current Security Status in a scenario of late join, please use the Instrument Definition feed as a snapshot channel for the fields 326 and 625.

	C	5		J / 1	Table 12
Tag	Field name	Req'd	Туре	Valid values	Comments
<standar< td=""><td>d Message Header&gt;</td><td>Y</td><td></td><td></td><td>MsgType = 'f'</td></standar<>	d Message Header>	Y			MsgType = 'f'
55	Symbol	Y	String		Ticker symbol. The Moscow Exchange internal instrument identifier, SecCode. Note: an instrument with a given SecCode may be traded in several trading boards (SecBoard). You should use each Symbol (55) +TradingSessionID (336) combination as an individual security with its own order book and list of trades and orders.

336	TradingSessionID	N	String		Identifier for Trading Session. Used to represent SECBOARD. Note: an instrument with a given SecCode may be traded in several trading boards (SecBoard). You should use each Symbol (55)+TradingSessionID (336) combination as an individual security with own order book and list of trades.
625	TradingSessionSu bID	N	String	<ul> <li>NA – No trading</li> <li>O – Opening period</li> <li>S - Opening auction period</li> <li>C – Closing period</li> <li>N – Normal trading period</li> <li>L – Closing auction period</li> <li>I – Discrete auction period</li> <li>D – Dark pool auction period</li> <li>E – Trading at the closing auction price period</li> </ul>	<ul> <li>Indicates the trading period</li> <li>Notes: <ul> <li>Period is empty before the trading start and after the trading is closed.</li> <li>Switching between periods typically involves a short stop in trading, in which the period is not defined (625=NA)</li> <li>The sequence and schedule of periods depends on board code and market conditions as defined by the Exchange Trading rules.</li> </ul> </li> </ul>
326	SecurityTradingSt atus	N	int	<ul> <li>18 – Not available for trading</li> <li>118 – Opening period</li> <li>119- Opening auction period</li> <li>18 – Trading closed</li> <li>103 – Closing period</li> <li>2 – Break in trading</li> <li>17 – Normal trading</li> <li>102 – Closing auction</li> <li>106 – Dark pool auction</li> <li>107 – Discrete auction</li> <li>120 – Trading at Closing auction price</li> </ul>	<ul> <li>Trading status for a security</li> <li>Notes: <ul> <li>a break in any period is indicated by 326=2 and period identifier is in tag 625.</li> </ul> </li> <li>Not available for trading and Trading Closed are different technological states in the Trading system. However they both disable trading activity and thus have equal values of tag 326.</li> </ul>
5509	AuctionIndicator	N	Boolean	'Y' (Yes); 'N' (No).	<ul> <li>Indicates that the primary distribution auction is being held for the security. Primary distribution auction data is currently not published in the feed.</li> <li>Notes: <ul> <li>5509=N for ALL other auction types.</li> <li>Boolean values are encoded in FAST messages as binary integers: 1 for Y, and 0 for N.</li> </ul> </li> </ul>

### 4.3.3 Trading Session Status (h)

Tag	Field name	Req'd	Туре	Valid values	Comments
<standar< td=""><td>d Message Header&gt;</td><td>Y</td><td></td><td></td><td>MsgType = 'h'</td></standar<>	d Message Header>	Y			MsgType = 'h'
336	TradingSessionID	Y	String		Identifier for Trading Session is used to represent SECBOARD.
340	TradSesStatus	Y	int	<ul> <li>'100' (Connection to MOEX market was established);</li> <li>'101' (Lost connection to MOEX);</li> <li>'102' (Connection to MOEX market was established, trading system wasn't restarted);</li> <li>'103' (Connection to MOEX market was established, trading system was restarted).</li> </ul>	The state of the trading session. Informs about the connection state between the MOEX Market Data Multicast FIX/FAST Platform and the trading system. Note: Receiving the very unlikely message 340=103 means that Trading system has been started from scratch and you must remove all feed data on your side and start over.
58	Text	N	String		Free format text string.

### 4.3.4 Market Data Request (V)

Тав	Field name	Req'd	Туре	Valid values	Comments
<standard i<="" td=""><td>Message Header&gt;</td><td>Y</td><td></td><td></td><td>MsgType = 'V'</td></standard>	Message Header>	Y			MsgType = 'V'
1180	ApplID	Ν	String	OLR, OBR, TLR, MSR, ISF	The channel ID.
1182	ApplBegSeqNu m	N	SeqNum		The beginning range of application sequence numbers.
1183	ApplEndSeqNu m	N	SeqNum		The ending range of application sequence numbers. If Market Date Request is for one message then ApplBegSeqNum(1182) = ApplEndSeqNum(1183).If the request is for all messages after a specified message (but no more than a maximum number of sending messages), then ApplEndSeqNum(1183) = '0'(infinity).

Table 14

### 4.3.5 Market Data - Snapshot/Full Refresh (W)

				h	14010-15
Tag	Field name	Req'd	Туре	Valid values	Comments
<standar< td=""><td>rd Message Header&gt;</td><td>Y</td><td></td><td></td><td>MsgType = 'W'</td></standar<>	rd Message Header>	Y			MsgType = 'W'
83	RptSeq	Y	int		Sequence number of a message within report series. Value equal to the RptSeq(83) in Market Data - Incremental Refresh (X) message at the time when the snapshot for a given instrument has been prepared.
369	LastMsgSeq NumProcess ed	N	SeqNum		Value equal to the MsgSeqNum(34) from the last Market Data - Incremental Refresh (X) message which waspublished at the time of a snapshot for a given instrument has been prepared. Note: this field value may be different for different instruments within the same snapshot publishing cycle.
340	TradSesStatu s	Ν	int	<ul> <li>'100' (Connection to MOEX market was established);</li> <li>'101' (Lost connection to MOEX);</li> <li>'102' (Connection to MOEX market was established, trading system wasn't restarted);</li> <li>'103' (Connection to MOEX market was established, trading system was restarted).</li> </ul>	The state of the trading session. Informs about the connection state between the MOEX Market Data Multicast FIX/FAST Platform and the trading system. Note: Receiving the very unlikely message 340=103 means that the Trading system has been started from scratch and you must remove all feed data on your side and start over.
55	Symbol	Y	String		Ticker symbol. The MOEX internal instrument identifier, SecCode. Note: an instrument with a given SecCode may be traded in several trading boards (SecBoard). You should use each Symbol (55)+TradingSessionID (336) combination as an individual security with its own order book and list of trades.
893	LastFragment	N	Boolean	'N' (Not Last Message); 'Y' (Last Message).	Indicates whether this message is the last in a sequence of messages in the snapshot for a security. Boolean values are encoded in FAST messages as binary

					integers: 1 for Y, and 0 for N.
7944	RouteFirst	N	Boolean	<ul> <li>'Y' (the first message in a set of messages forming a snapshot for an instrument)</li> <li>'N' (Not the first message in a set of messages forming a snapshot for an instrument)</li> </ul>	Indicate that a message is the first in a set of messages forming a snapshot for an instrument.
1682	MDSecurity Trading Status	N	int	<ul> <li>18 – Not available for trading</li> <li>118 – Opening period</li> <li>119- Opening auction period</li> <li>18 – Trading closed</li> <li>103 – Closing period</li> <li>2 – Break in trading</li> <li>17 – Normal trading</li> <li>102 – Closing auction</li> <li>106 – Dark pool auction</li> <li>107 – Discrete auction</li> <li>120 – Trading at Closing auction price</li> </ul>	<ul> <li>Current trading status for a security</li> <li>Notes: <ul> <li>a break in any period is indicated by 1682=2 and period identifier is in tag 625</li> <li>Not available for trading and Trading Closed are different technological states in the Trading system. However they both disable trading activity and thus have equal values of tag 326.</li> <li>Switching between trading periods typically involves a short stop in trading in which the period is not defined (625=NA)</li> <li>The sequence and schedule of periods and trading status values depends on SecBoard code (336) and on market conditions as defined by the Exchange Trading rules.</li> </ul> </li> </ul>
5509	AuctionIndic ator	N	Boolean	'Y' (Yes); 'N' (No).	<ul> <li>Indicates that the primary distribution auction is being held for the security. Primary distribution auction data is currently not published in the feed.</li> <li>Notes: <ul> <li>5509=N for ALL other auction types.</li> <li>Boolean values are encoded in FAST messages as binary integers: 1 for Y, and 0 for N.</li> </ul> </li> </ul>
451	NetChgPrev Day	N	PriceOffset		Net change from previous day's closing price vs. last traded price.

336	TradingSessi onID	N	String		Identifier for Trading Session. Used to represent SECBOARD. Note: an instrument with a given SecCode may be traded in several trading boards (SecBoard). You should use each Symbol (55)+TradingSessionID (336) combination as an individual security with its own order book and list of trades.
268	NoMDEntrie s	Y	NumInGroup		Number of entries in Market Data message.
=> 269	MDEntryTyp e	Y	char	<ul> <li>'0' (Bid);</li> <li>'1' (Offer);</li> <li>'2' (Last Trade in Market statistics feed);</li> <li>'3' (Index Value);</li> <li>'4' (Opening Price);</li> <li>'5' (Closing Price);</li> <li>'5' (Closing Price);</li> <li>'7' (Trading Session Low Price);</li> <li>'8' (Trading Session Low Price);</li> <li>'9' (Trading Session VWAP Price);</li> <li>'A' (Imbalance), expressed in number of securities</li> <li>'B' (Trade Volume, expressed in number of securities);</li> <li>'J' (Empty book);</li> <li>'N' (Session high bid);</li> <li>'O' (Session low offer);</li> <li>'Q' (Auction Clearing Price), the clearing volume (271) is expressed in lots;</li> <li>'W'(Closing auction price);</li> <li>'c' (Closing auction price);</li> <li>'e' (prevention of uncovered trading for security)</li> <li>'f' (For MSR/MSS feeds - volume of buy market orders in opening auction period/ closing auction, expressed in number of securities; for OLR/OLS – market in opening auction period/ closing auction, expressed in number of securities; for OLR/OLS – market in opening auction period/ closing auction, expressed in number of securities; for OLR/OLS – market in opening auction period/ closing auction, expressed in number of securities; for OLR/OLS – market in opening auction period/ closing auction, expressed in number of securities; for OLR/OLS – market in opening auction period/ closing auction, expressed in number of securities; for OLR/OLS – market in opening auction period/ closing auction sell order);</li> </ul>	<ul> <li>Type Market Data entry.</li> <li>Notes: <ul> <li>The availability of this field's values depends on market type (FX or Equities), SecBoard code (336) and the Exchange trading rules.</li> <li>Different feeds have subsets of possible values, depending on the data contents.</li> <li>Empty Book (269=J) indicates no data for a security. Empty Book message may be generated market-wide, which indicates that you should remove all previously collected data and start over.</li> <li>Meaning of some values depends on market type (FX or Equities) and corresponding trading rules</li> <li>Off-book trading boards do not have data in Orderbook Snapshot (OBS) and OrderList snapshot feeds (OLS).</li> <li>Off-book trading boards may have market statistics data for a Symbol taken from on-book trading boards for this Symbol (market, current, WAP prices, etc.)</li> <li>The set of field values may be extended following the Trading system updates. It is recommended to allow in your code ignoring unknown values of this field, and linked to such entry values of other fields, until the new field meaning can be supported by your application.</li> </ul> </li> </ul>

				<ul> <li>'i' (Last bid price);</li> <li>'j' (Last offer price);</li> <li>'h' (Open period price);</li> <li>'k' (Close period price);</li> <li>'l' (Market price 2); on FX market – FX fixing price as calculated between 11:59 and 12:00 Moscow time.</li> <li>'m' (Market price); on FX market – FX fixing price</li> <li>'o' (Official open price);</li> <li>'p' (Official current price);</li> <li>'q' (admitted quote); On FX market: international FX fixing price</li> <li>'r' (Official close price);</li> <li>'v' (Total bid volume);</li> <li>'s' (Dark pool Auction price)</li> <li>'x' (Dark Pool Auction volume), expressed in number of securities</li> <li>y' (Accrued interest amount per the unit of security at current date, expressed in rubles)</li> <li>'u' (Duration);</li> <li>'z' (Trades list).</li> </ul>	<ul> <li>and MSS) channels.</li> <li>Previous trading day values are indicated by additional tag 286</li> </ul>
=> 278	MDEntryID	N	String		<ul> <li>Unique Market Data Entry identifier.</li> <li>Notes: <ul> <li>For trades (269=z) entries, this tag contains a string with Exchange trade number that is equal to trade numbers in all trading interfaces</li> <li>For aggregated orderbook (OBS and OBR channels) it contains a unique string identifier of price level</li> <li>For OrderList (OLR, OLS channels), it contains a string identifier of Add Order (279=0) update for an order, NOT directly tied to the Exchange Order number in trading interfaces.</li> <li>MDEntryID value for new Orders are growing but not always for a number up</li> </ul> </li> </ul>

=> 270	MDEntryPx	С	Price		Price of the Market Data Entry. Conditionally required if MDEntryType (269) is not in ( 'A', 'B', 'C', 'J'). Conditionally required when MDEntryType = "auction clearing price"
=> 271	MDEntrySiz e	С	Qty		Quantity represented by the Market Data Entry. Conditionally required if MDEntryType (269) is in ('0', '1', '2','A', 'B', 'C'). Conditionally required when MDEntryType ='Q' (auction clearing price), 'g'(Offer volume market order in opening auction period/closing auction) Note: For 269='A','B', this field value is expressed in number of securities. For all other values of tag 269, this field value is expressed in number of lots.
=> 272	MDEntryDat e	N	UTCDateOnly		Date of Market Data Entry.
=> 273	MDEntryTi me	N	UTCTimeOnly		Time of Market Data Entry.
=>625	TradingSessi onSubID	N	String	NA – No trading O – Opening period S - Opening auction period	Indicates the trading period For updates and snapshots, Period value indicates a period

				<ul> <li>C – Closing period</li> <li>N – Normal trading period</li> <li>L – Closing auction period</li> <li>I – Discrete auction period</li> <li>D – Dark pool auction period</li> <li>E – Trading at the closing auction price period</li> </ul>	for an event reported, not necessarily the currently running period.
=> 276	QuoteConditi on	N	MultipleValueStri ng	'C' (Exchange Best)	Space-delimited list of conditions describing a quote.

=> 277	TradeConditi on	N	MultipleValueStri ng	<ul> <li>'C' (Cash Trade (same day clearing));</li> <li>'J' (Next Day Trade (next day clearing));</li> <li>'R' (Opening Price);</li> <li>'AJ' (Official Closing Price);</li> <li>'98' (Minimum value);</li> <li>'99' (Maximum value).</li> </ul>	Space-delimited list of conditions describing a trade.
=> 286	OpenCloseSe ttlFlag	N	MultipleValueStri ng	'4' (Entry from previous business day)	Flag that identifies a market data entry.
=>40	OrdType	N	Char	'1'(Market)	Order type. Used when MDEntryType (269) ='g','f' Note: Market in Closing Auction orders are activated and published in Order List feed in Closing Auction period. Matching occurs at the end of closing auction. Other market orders are not published in the feed because they never stay active.
=> 236	Yield	N	Percentage		Yield percentage.
=> 64	SettlDate	N*	LocalMktDate		Specific date of trade settlement (SettlementDate) in YYYYMMDD format Notes:For trades – settlement date of regular trade or negotiated deal.For REPO trades – settlement date of the first part of REPO.
=> 44	Price	N	Price		REPO rate for REPO trades.
=> 423	PriceType	N	int	'1' percentage	Indicates price type (REPO rate in percentage) for REPO trades.
=>5154	CXFlag	N	Boolean	'Y' (Yes) 'N' (No)	Prevention of uncovered trading for security (269='e')
=>5292	BidMarketSi ze	N	Int		Total volume of market buy orders calculated for currently expected auction price, expressed in number of securities.Used in closing auctions
=>5293	AskMarketSi ze	N	Int		Total volume of market sell orders, expressed in number of securitiesUsed in closing auctions.
=> 5384	AccruedInter estAmt	N	Amt		Amount of accrued interest.

=> 5459	SettlType	N	Char		<i>MOEX settlement code for trades</i> $(269=z)$
=> 5510	ChgFromW APrice	N	PriceOffset		Indicates the change from previous day's weighted average price vs. last traded price.
=>5558	BuyBackPx	N	Price		For REPO deals - REPO value calculated in roubles for the current date (used in Trade List (269=z) feed).
=>5559	BuyBackDat e	N	LocalMktDate		For REPO deals - the date of the second part of REPO (used in Trade List (269=z) feed). Published as REPO buyback duration REPOTERM+ <settledate></settledate>
=>5677	Repo2Px	N	Price		Value of the 2nd (buy-back) REPO leg, expressed in settlement currency (used in Trade List (269=z) feed).
=>5791	TotalVolume	N	Amt		Total volume. Used when MDEntryType (269)='f' Market in auction buy orders have money volume instead of lot quantity. Other orders use lot quantities.
=> 5902	EffectiveTim e	N	UTSTimestamp		Order activation time. The order or price level with an activation time specified is not active until that time.
=>9820	StartTime	N	UTSTimestamp		Auction start time. Used for Dark pool and Discrete auctions
=> 6139	TotalNumOf Trades	N	int		Total number of trades.
=> 6143	TradeValue	N	Amt		Trade Value.
=>7017	VolumeIndic ator	N	char	<ul> <li>'0' (No orders)</li> <li>'1' (Total orders value is less than N* )</li> <li>'2' (Total orders value is greater than N*)</li> <li>'3' (Order exists)</li> </ul>	Volume indicator of Dark Pool auction active orders. Used when MDEntryType(269)='v' or 'w'. N (variable)*- the large order volume factor as determined by the Exchange .
=> 9168	OfferNbOr	N	int		Number of sell orders.
=> 9169	BidNbOr	N	int		Number of buy orders.

=>9280	NominalValu	N	float		In REPO with CCP trading boards (currently EQRP),
	e				participants do anonymous trading for REPO rate as a cost of money.
					For this trading mode, underlying securities prices in main market are discounted for REPO trading based on CCP (Central Counter Party) risk management parameters. Discounts may depend on individual order size.
					For each order, the system calculates its money value based on underlying security's discounted price and number of lots in the order.
					These amounts are then aggregated in the orderbook at each REPO rate level and published in the REPO with CCP aggregated orderbook as an additional field 9280. This field is used in OBR/OBS channels only for REPO with CCP on-book trading.
=> 9412	OrigTime	N	int		Indicates the microseconds portion of the transaction's registration time at the Matching engine. Should be added to tag's 273 value to get microsecond precision timestamp. The field is available in Orders and trades channels.
=> 10504	OrderSide	N	char		Side of order.
=> 10505	OrderStatus	N	char	'O' (Active); 'T' (Order activation time hasn't come yet).	Describes the current state of order. Orders in T status are not active and not used in matching.
=>10509	MinCurrPx	N	Price		Minimum current price. Used to determine condition when the short sales should be prohibited.
=>10510	MinCurrPxC hgTime	N	UTCTimeOnly		Time when minimum current price was changed.

**4.3.6 Market Data - Incremental Refresh (X)** Important processing notes:

- Publishing massive updates in traffic-shaped feeds may take some time. ٠
- For channels where add, change and delete MDUpdateActions are possible (Orders, Orderbook) the correct state is achieved after processing the whole set of repeating group ٠ entries in the message.
- FAST message length is limited by the network MTU size, current limitation is 1300 bytes. For massive updates, this results in splitting the data per several FAST messages. There is no Delete or Change actions for Trades feed. ٠
- ٠

		mange ac	tions for Trades feed.		Table 15
Tag	Field name	Req'd	Туре	Valid values	Comments
<standar< td=""><td>d Message Header&gt;</td><td>Y</td><td></td><td></td><td>MsgType = 'X'</td></standar<>	d Message Header>	Y			MsgType = 'X'
268	NoMDEntries	Y	NumInGroup		Number of entries in Market Data message.
=> 279	MDUpdateAction	Y	char	'0' (New); '1' (Change); '2' (Delete).	Type of Market Data update action.
=> 269	MDEntryType	C	char	<ul> <li>'0' (Bid);</li> <li>'1' (Offer);</li> <li>'2' (Last Trade in Market statistics feed);</li> <li>'3' (Index Value);</li> <li>'4' (Opening Price);</li> <li>'5' (Closing Price);</li> <li>'7' (Trading Session High Price);</li> <li>'8' (Trading Session Low Price);</li> <li>'9' (Trading Session VWAP Price);</li> <li>'A' (Imbalance), expressed in number of securities</li> <li>'B' (Trade Volume), expressed in number of securities;</li> <li>'J' (<i>Empty book</i>);</li> <li>'N' (Session high bid);</li> <li>'O' (Session low offer);</li> <li>'Q' (Closing Auction clearing price); the clearing volume (271) is expressed in lots;</li> <li>'W'(Closing auction price);</li> <li>'c' (Closing auction volume), expressed in number of securities;</li> </ul>	<ul> <li>Type Market Data entry.</li> <li>Notes: <ul> <li>The availability of this field's values depends on market type (FX or Equities), SecBoard code (336) and the Exchange trading rules.</li> <li>Different feeds have subsets of possible values, depending on the data contents.</li> <li>Empty Book (269=J) indicates no data for a security. Empty Book message may be generated market-wide, which indicates that you should remove all previously collected data and start over.</li> <li>Meaning of some values depend on market type (FX or Equities) and corresponding trading rules</li> <li>Off-book trading boards do not have data in Orderbook Snapshot (OBS) and OrderList snapshot feeds (OLS).</li> <li>Off-book trading boards may have market statistics data for a Symbol taken from on-book trading boards for this Symbol (market, current, WAP prices, etc.)</li> </ul> </li> </ul>

<ul> <li>'e' (For MSR/MSS feeds prevention of uncovered trading for security)</li> <li>'f' (For MSR/MSS feeds - volume of buy market orders in opening auction period/ closing auction, expressed in number of securities; for OLR/OLS – market in opening auction period/ closing auction buy order);</li> <li>'g' (For MSR/MSS feeds: volume of sell market orders in opening auction period/ closing auction, expressed in opening auction period/ closing auction sell order);</li> <li>'f' (Last offer price);</li> <li>'f' (Last offer price);</li> <li>'f' (Close period price);</li> <li>'t' (Market price 2); on FX market – FX fixing price as calculated between 11:59 and 12:00 Moscow time. 'm' (Market price); On FX market – FX fixing price as calculated doep price);</li> <li>'p' (Official open price);</li> <li>'p' (Official open price);</li> <li>'p' (Official current price);</li> <li>'y' (Total bid volume);</li> <li>'s' (Dark pool Auction price)</li> <li>'s' (Dark pool Auction volume), expressed in number of securities.;</li> <li>y' (Accrued interest amount per the unit of security at current date, expressed in rubles);</li> <li>'u' (Drata bid).</li> </ul>	<ul> <li>The set of field values may be extended following the Trading system updates. It is recommended to allow in your code ignoring unknown values of this field, and linked to such entry values of other fields, until the new field meaning can be supported by your application.</li> <li>Indexes are published in Market statistics (MSR and MSS) channels.</li> <li>Previous trading day values are indicated by additional tag 286</li> </ul>
--	--

=> 278	MDEntryID	N	String	<ul> <li>Unique Market Data Entry identifier. Used, for example, for TRADENO.</li> <li>Notes: <ul> <li>For trades (269=z) entries, contains a string with Exchange trade number that is equal to trade numbers in all trading interfaces</li> <li>For aggregated orderbook (OBS and OBR channels) contains a unique string identifier of price level</li> <li>For OrderList (OLR, OLS channels), contains a string identifier of Add Order (279=0) update for an order, NOT directly tied to the Exchange Order number in trading interfaces.</li> <li>MDEntryID value for new Orders will be growing for a number up.</li> </ul> </li> </ul>
=> 55	Symbol	Y	String	Ticker symbol. The MOEX internal instrument identifier, SecCode. Note: an instrument with a given SecCode may be traded in several trading boards (SecBoard). You should use each Symbol (55)+TradingSessionID (336) combination as an individual security with its own order book and list of trades.
=> 83	RptSeq	Y	int	Sequence number of a message within report series. Incremented by one for each update entry and for security status updates.
=> 270	MDEntryPx	С	Price	Price of the Market Data Entry. Conditionally required when MDUpdateAction (279) = New(0) and MDEntryType (269) not in ( 'A', 'B', 'C', 'J'). Conditionally required when MDEntryType (269) = "Auction Clearing Price"
=> 271	MDEntrySize	С	Qty	Quantity represented by the Market Data Entry. Conditionally required when MDUpdateAction (279) = New (0) and MDEntryType (269) in ('0', '1', '2', 'A', 'B', 'C'). Conditionally required when MDEntryType = 'Q' (auction clearing price), 'g'(Offer volume market order in opening auction period/ closing auction) Note: For 269='A', 'B', this field value is expressed in

					number of securities. For all other values of tag 269, this field value is expressed in number of lots.
=> 272	MDEntryDate	N	UTCDateOnly		Date of Market Data Entry.
=> 273	MDEntryTime	Ν	UTCTimeOnly		Time of Market Data Entry.
=> 336	TradingSessio D	nI N	I String		Identifier for Trading Session. Used to represent SECBOARD. Note: an instrument with a given SecCode may be traded in several trading boards (SecBoard). You should use each Symbol (55)+TradingSessionID (336) combination as an individual security with its own order book and list of trades.
=> 625	TradingSessio u bID	nS N	N String	<ul> <li>NA – No trading</li> <li>O – Opening period</li> <li>S - Opening auction period</li> <li>C – Closing period</li> <li>N – Normal trading period</li> <li>L – Closing auction period</li> <li>I – Discrete auction period</li> <li>D – Dark pool auction period</li> <li>E – Trading at the closing auction price period</li> </ul>	Indicates the trading period For updates and snapshots, Period value indicates a period for an event reported, not necessarily the currently running period.
=> 276	QuoteCondit ion	N	MultipleValueStrin g	'C' (Exchange Best)	Space-delimited list of conditions describing a quote.
=> 277	TradeCondit ion	N	MultipleValueStrin g	<ul> <li>'C' (Cash Trade (same day clearing));</li> <li>'J' (Next Day Trade (next day clearing));</li> <li>'R' (Opening Price);</li> <li>'AJ' (Official Closing Price);</li> <li>'98' (Minimum value);</li> <li>'99' (Maximum value).</li> </ul>	Space-delimited list of conditions describing a trade.

=> 286	OpenCloseS ettlFlag	N	MultipleValueStrin g	'4' (Entry from previous business day)	Flag that identifies a market data entry.
=> 40	OrdType	N	Char	'1'(Market)	Order type. Used when MDEntryType (269) ='g','f' Note: Market in Closing Auction orders are activated and published in Order List feed in Closing Auction period. Matching occurs at the end of closing auction. Out of auction periods, market orders are not published in the feed because they never stay active.
=> 451	NetChgPrev Day	N	PriceOffset		Net change from previous day closing price vs. last traded price.
=> 236	Yield	N	Percentage		Yield percentage.
=> 64	SettlDate	N*	LocalMktDate		Specific date of trade settlement (SettlementDate) in YYYYMMDD format Notes: For trades – settlement date of regular trade or negotiated deal. For REPO trades – settlement date of first part of REPO.
=> 44	Price	N	Price		REPO rate for REPO trades
=> 423	PriceType	N	int	'1' percentage	Indicates price type (REPO rate in percentage) for REPO trades.
=> 5292	BidMarketSi ze	N	Int		Total volume of market buy orders calculated for currently expected auction price, expressed in number of securities.Used in closing auctions
=> 5293	AskMarketS ize	N	Int		Total volume of market sell orders, expressed in number of securitiesUsed in closing auctions
=> 5384	AccruedInte restAmt	N	Amt		Amount of accrued interest.
=>5154	CXFlag	N	Boolean	'Y' (Yes) 'N' (No)	Prevention of uncovered trading for security $(269='e')$
=> 5459	SettlType	N	Char		MOEX settlement code for trades $(269=z)$
=> 5510	ChgFromW APrice	N	PriceOffset		Indicates the change from previous day's weighted average price vs. last traded price.

=> 5558	BuyBackPx	N	Price		For REPO deals - REPO value calculated in roubles for the current date (used in Trade List (269=z) feed).
=> 5559	BuyBackDat e	N	LocalMktDate		For REPO deals - the date of the second part of REPO (used in Trade List (269=z) feed). Published as REPO buyback duration REPOTERM+ <settledate></settledate>
=> 5677	Repo2Px	N	Price		Value of the 2nd (buy-back) REPO leg, expressed in roubles (used in Trade List (269=z) feed).
=> 5791	TotalVolum e	N	Amt		Used when MDEntryType (269)='f' Market in auction buy orders have money volume instead of lot quantity. Other orders use lot quantities.
=> 5902	EffectiveTi me	N	UTSTimestamp		Order activation time. The order or price level with an activation time specified is not active until that time.
=> 6139	TotalNumOf Trades	N	int		Total number of trades.
=> 6143	TradeValue	N	Amt		Trade Value.
=>7017	VolumeIndi cator	N	char	<ul> <li>'0' (No orders)</li> <li>'1' (Less then N* minimum order value)</li> <li>'2' (Greater then N* minimum order value)</li> <li>'3' (Order exists)</li> </ul>	<ul> <li>Volume indicator of Dark Pool auction active orders. Used when MDEntryType(269)='v' or 'w'.</li> <li>N (variable)*- the large order volume factor as determined by the Exchange .</li> </ul>
=> 9168	OfferNbOr	Ν	int		Number of sell orders.
=> 9169	BidNbOr	N	int		Number of buy orders.
=>9280	NominalVal ue	N	float		In REPO with CCP trading boards (currently EQRP), participants do anonymous trading for REPO rate as a cost of money.
					For this trading mode, underlying securities prices in main

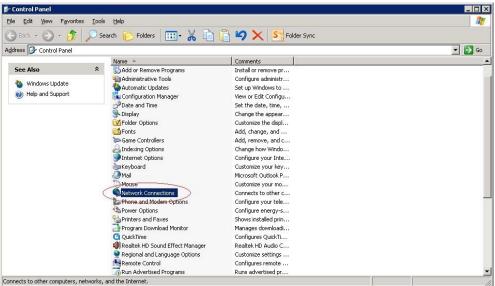
					<ul> <li>market are discounted for REPO trading based on CCP (Central Counter Party) risk management parameters. Discounts may depend on individual order size.</li> <li>For each order, the system calculates its money value based on underlying security's discounted price and number of lots in the order.</li> <li>These amounts are aggregated then in the orderbook at each REPO rate level and published in the REPO with CCP aggregated orderbook as an additional field 9280.</li> <li>This field is used in OBR/OBS channels only for REPO with CCP on-book trading.</li> </ul>
=> 9412	OrigTime	N	int		Indicates the microseconds portion of the transaction's registration time at the Matching engine. Should be added to tag's 273 value to get microsecond precision timestamp. The field is available in Orders and Trades channels.
=> 9820	StartTime	N	UTSTimestamp		Auction start time. Used for Dark pool and Discrete auctions
=>9885	DealNumber	N	String		Transaction number, which has been updated the last order
=> 10504	OrderSide	N	char		Side of order.
=> 10505	OrderStatus	N	char	'O' (Active); 'T' (Order activation time hasn't come yet).	Describes the current state of order. Orders in T status are not active and not used in matching.
=>10509	MinCurrPx	N	Price		Minimum current price. Used to determine condition when the short sales should be prohibited.
=>10510	MinCurrPx ChgTime	N	UTCTimeOnly		Time when minimum current price was changed.

# 5. Network Connectivity Guide

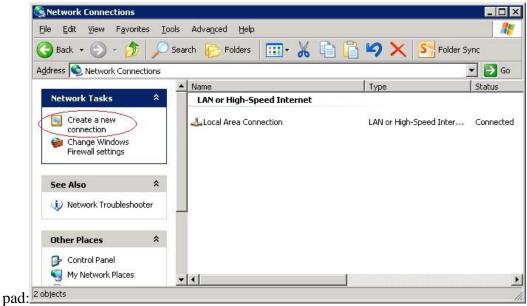
# 5.1.Configure a VPN connection with MOEX using Windows XP

To configure a VPN connection, do the following:

- 1. Make sure you are connected to the Internet;
- 2. Click *Start*, and then click *Control Panel*;



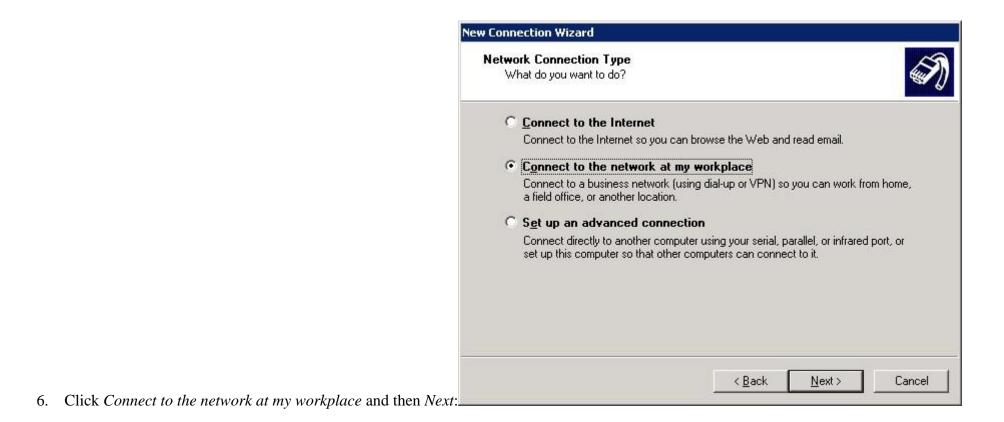
3. In Control Panel, double click Network Connections: Connects to other computers, networks, and the Internet.



4. Click *Create a new connection* in the *Network Tasks* task pad:<sup>2 objects</sup>

New Connection Wizard	
	Welcome to the New Connection Wizard This wizard helps you: • Connect to the Internet. • Connect to a private network, such as your workplace network.
f.	To continue, click Next. Cancel

5. In the Network Connection Wizard, click Next:



w Connection Wizard	
Network Connection How do you want to connect to the r	network at your workplace?
Create the following connection:	
C Dial-up connection	
Connect using a modem and a re Network (ISDN) phone line.	gular phone line or an Integrated Services Digital
• Virtual Private Network con	nection
Connect to the network using a v Internet.	virtual private network (VPN) connection over the
	< <u>B</u> ack <u>N</u> ext > Canc

7. Click Virtual Private Network connection and then Next:

8. Type Company Name (e.g. MOEX VPN Connection), and then click Next:

w Connection Wizard			
Connection Name Specify a name for this connection to y	our workplace.		
Type a name for this connection in the fo	ollowing box.		
Company N <u>a</u> me			
MICEX VPN Connection			
For example, you could type the name of will connect to.	f your workplace or th	ne name of a serv	er you

9. Click *Do not dial the initial connection*, and then click *Next*:

w Connect	tion Wizard				
<b>Public N</b> Wind		re the public netwo	ork is connected f	irst.	Ĩ
		cally dial the initial hing the virtual co		Internet or other p	public
œ	Do not dial the ir	nitial connection.			
		al this initial connec	ction:		
					*
			< <u>B</u> ack	Next >	Cancel

10. Type the server address provided by MOEX team, and then click *Next*:

#### New Connection Wizard

VPN Server Selection What is the name or address of the VPN server?



Type the host name or Internet Protocol (IP) address of the computer to which you are connecting.

Host name or IP address (for example, microsoft.com or 157.54.0.1 ):

	New Connection Wizard
	Connection Availability You can make the new connection available to any user or only to yourself.
	A connection that is created for your use only is saved in your user account and is not available unless you are logged on. Create this connection for: <u>Anyone's use</u> <u>My use only</u>
11. Click <i>My use only</i> and then <i>Next</i> :	< <u>B</u> ack <u>N</u> ext > Cancel

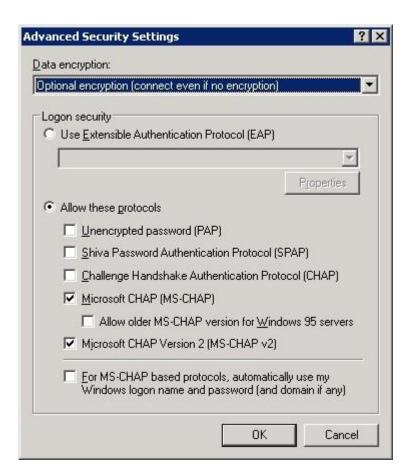
New Connection Wizard	
	Completing the New Connection Wizard You have successfully completed the steps needed to create the following connection: MICEX VPN Connection
	The connection will be saved in the Network Connections folder. Add a shortcut to this connection to my desktop To create the connection and close this wizard, click Finish.
12. Click Finish:	< <u>B</u> ack Finish Cancel

onnect MICE	VPN Connection	? ×
	14	Z
User name: Password:		
🕼 Melo <u>n</u>	user name and password for the follow y e who uses this computer	wing users:
<u>C</u> onnect	Cancel Properties	Help

- 13. Leave User name and Passwod empty, and then click Properties.
- 14. On Security tab, click Advanced (custom settings) and then Settings...:

eneral	Options	Security	Network	ing Advar	nced
	rity options		a a a		
OI	ypical (rec	ommende	d settings)		
¥	alidate my	identity as	s follows:		
Г					Ψ.
Г			my Windov main if any	vs logon na )	me and
Г	Require	data enci	yption (disc	connect if n	one)
ΦĂ	dvanced	custom se	ttings)		
	sing these f security p		equires a k	nowledge	<u>S</u> ettings
				IPS	ec Settings

15. Choose *Optional encryption (connect even if no encryption)* data encryption and then click *OK*:

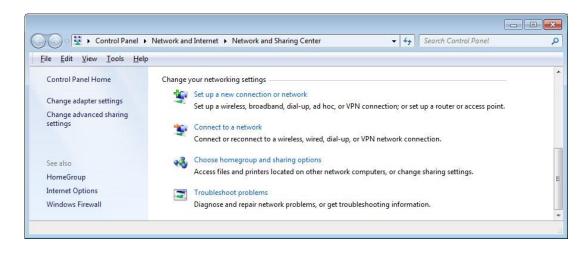


16. On *Networking* tab, choose *PPTP VPN* type of VPN and then click *OK*:

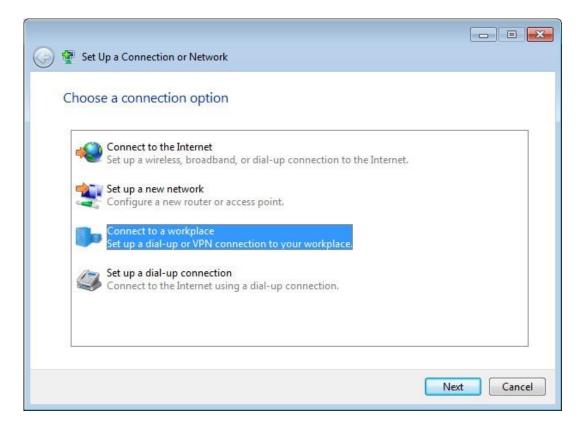
	Properties	?
eneral   Options   Security	Networking Adva	anced
Type of VPN:		
PPTP VPN		•
		Settings
This connection uses the f	ollowing items:	
🗹 🏹 Internet Protocol (1	STOLD A STOLEN A	
II. I. D. Elle and Driveton Ch.	· · · · · · · · · · · · · · · · · · ·	20.020
	aring for Microsoft Net	WOIKS
Gos Packet Scher     Gos Packet Scher     Gest for Microsoft	duler	WOIKS
🗹 👵 QoS Packet Scher	duler	WORKS
🗹 👵 QoS Packet Scher	duler	P <u>r</u> operties
QoS Packet Scher	duler Networks	
QoS Packet Scher	duler Networks	
QoS Packet Scher	duler Networks Uninstall otocol/Internet Protoc	P <u>r</u> operties ol. The default
QoS Packet Scher Client for Microsoft	duler Networks Uninstall otocol/Internet Protoc	P <u>r</u> operties ol. The default
QoS Packet Scher Client for Microsoft	duler Networks Uninstall otocol/Internet Protoc	P <u>r</u> operties ol. The default

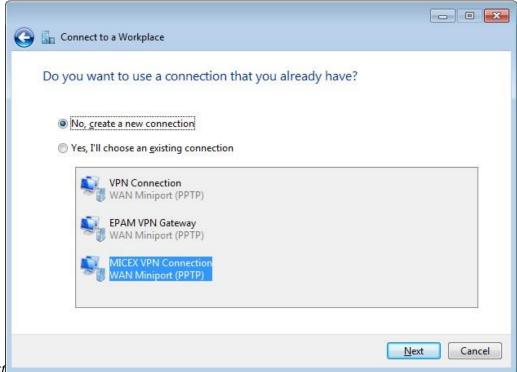
# 5.2. Configure a VPN connection with MOEX using Windows 7

- 1. Make sure you are connected to the Internet
- 2. Open *Control Panel*→*Network and Internet*→*Network and Share Center* and then click *Set up a new connection or network*:



3. Choose *Connect to a workplace* and then click *OK*:





- 4. Choose No, create a new connection and then click Next
- 5. Click Use my Internet Connection (VPN):

🚱 🜆 Connect to a Workplace	- • •
How do you want to connect?	
<ul> <li>Use my Internet connection (VPN)</li> <li>Connect using a virtual private network (VPN) connection through the Internet.</li> </ul>	
🔍 — 🎱 — 🕪	
Dial directly Connect directly to a phone number without going through the Internet.	
in in iteration in the second	
What is a VPN connection?	
	Cancel

6. Type the server address provided by MOEX team to the *Internet address* field, type MOEX VPN Connection to the *Destination name* field, check *Don't connect now; just set it up so I can connect later* and then click *Next*:

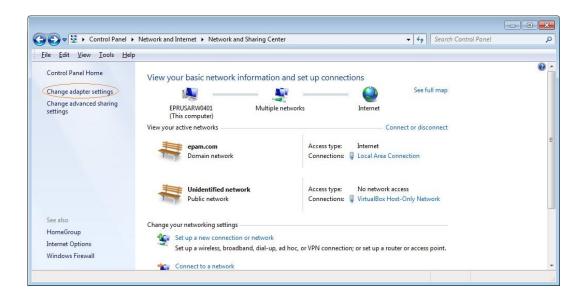
📀 📠 Connect to a Workpl	ace	
Type the Internet a	ddress to connect to	
Your network administra	tor can give you this address.	
Internet address:		
D <u>e</u> stination name:	MICEX VPN Connection	
🔲 Use a <u>s</u> mart card		
	le to use this connection /s anyone with access to this computer to use this connection.	
☑ <u>D</u> on't connect no	ow; just set it up so I can connect later	
	Nex	d Cancel

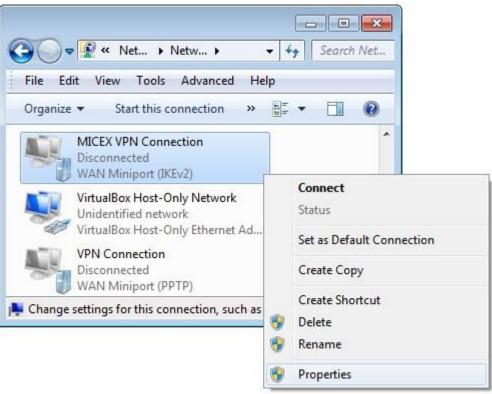
7. Leave the next page without changes and then click *Next*:

📀 📠 Connect to a Workpl	ace	
Type your user nan	ne and password	
<u>U</u> ser name:		
Password:		
	Show characters           Remember this password	
Domain (optional):		
		<u>C</u> reate Cancel

	🚱 📠 Connect to a Workplace	
	The connection is ready to use	
	<b></b>	
	Connect now	
		ž
8. Click <i>Close</i>		Close

9. Open *Control Panel*→*Network and Internet*→*Network and Share Center* and click *Change adapter setting*:





- 10. Choose *Properties* of the just created connection:
- 11. On Security tab choose Point to Point Tunneling Protocol (PPTP) VPN type, choose Optional encryption (connect even if no encryption) data encryption and then click OK:

	ty Networking Sharing
Type of VPN:	
Point to Point Tunneling	Protocol (PPTP)
Data encryption:	Advanced settings
Optional encryption (con	nect even if no encryption) 🔹
Authentication	
O Use Extensible Autho	entication Protocol (EAP)
	-
<u>b</u>	Properties
Allow these protocols	3
Unencrypted pas	sword (PAP)
	hake Authentication Protocol (CHAP)
Challenge <u>H</u> ands	version 2 (MS-CHAP v2)
Challenge <u>H</u> ands	

# **5.3. Configure a VPN connection with MOEX using OpenSUSE**

- 1. Make sure you are connected to the Internet;
- 2. Install *pptp* client using the following command:

```
sudo zypper install pptp
```

## 3. Run the following command:

sudo /usr/sbin/pptp-command setup

#### 4. Type '4' and press enter:

```
1.) Manage CHAP secrets
2.) Manage PAP secrets
3.) List PPTP Tunnels
4.) Add a NEW PPTP Tunnel 5.)
Delete a PPTP Tunnel
6.) Configure resolv.conf
7.) Select a default tunnel
8.) Quit
?: 4 + <enter>
```

## 5. Type '1' and press enter:

Add a NEW PPTP Tunnel.

```
1.) Other
Which configuration would you like to use?: 1 + <enter>
```

# 6. Type 'micex vpn connection' and press enter:

Tunnel Name: micex\_vpn\_connection + <enter>

## 7. Type '<server address>' and press enter:

Server IP: <server address> + <enter>

8. Type 'del default' and press enter:

route: del default + <enter>

9. Type 'add default gw 1.1.1.1 TUNNEL\_DEV' and press enter: route: add default gw 1.1.1.1 TUNNEL\_DEV

10. Simply press enter:

route: <enter>

11. Type 'test' and press enter:

Local Name: test

12. Leave a default value, simply press enter: Remote Name [PPTP]: <enter>

13. If you have done everything correct, you will see:

```
Adding micex_vpn_connection - <server address> - test - PPTP
Added tunnel micex_vpn_connection
```

- 14. Type  $v_{8'}$  and press enter to exit the setup wizard.
- 15. The next step is to make a few changes in a configuration file which was created on previous steps by the wizard. At first open it using the following command:

sudo vim /etc/ppp/peers/micex\_vpn\_connection

16. Needed changes are colored by red:

#

```
# PPTP Tunnel configuration for tunnel micex_vpn_connection
# Server IP: <server address>
# Route: route del default
# Route: route add default gw 1.1.1.1 TUNNEL_DEV
#
noauth
#
# Tags for CHAP secret selection
# name test
remotename PPTP
#
# Include the main PPTP configuration file
#
# file /etc/ppp/options.pptp
```

17. Please be careful and don't forget to save this file before closing. That's all. Now you are ready to establish the VPN connection using the following command:

sudo /usr/sbin/pptp-command start micex vpn connection

You will see something like this:

Using interface ppp0 Connect: ppp0 <--> /dev/pts/1 local IP address 1.1.1.19 remote IP address 1.1.1.1 Script ?? finished (pid 30023), status = 0x0 Script /etc/ppp/ip-up finished (pid 30032), status = 0x0 Route: add -net 0.0.0.0 gw 1.1.1.1 added Route: add -net 1.1.1.0 netmask 255.255.255.0 gw 1.1.1.1 added All routes added. Tunnel micex vpn connection is active on ppp0. IP Address: 1.1.1.19

18. To stop this connection use the following command:

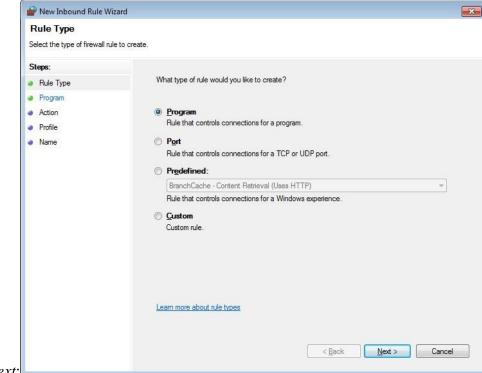
sudo /usr/sbin/pptp-command stop

19. Important: After the VPN connection is stopped you will need to return the default route rule you had before. Otherwise the next tries to establish the VPN connection will be failed. It's recommended to make a script which will be responsible for the default route rule restoring.

# 5.4.Troubleshooting

- 1. The VPN connection is established but your application doesn't receive UDP packets (Windows 7)
- 1.1 Open status of your VPN connection and check if the count of 'Received' bytes is continuously growing; If it's not so, ask for help the MOEX support team.
- 1.2 Check firewall settings. Temporary turn off the firewall. If after that all seems ok, turn on firewall again but add the firewall rule:
  - ✓ Open *Windows Firewall→Advanced* settings;
  - ✓ Choose *Inbound Rules* and on the right click *New Rule*:



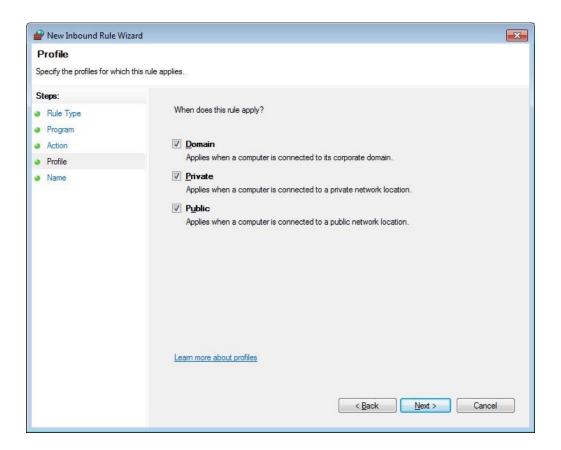


- ✓ Leave the first page without changes and click *Next*:
- $\checkmark$  On the next page you need to specify path to your program:

Mew Inbound Rule Wi	zard	×
Program		
Specify the full program path	n and executable name of the program that this rule matches.	
Steps:		
Rule Type	Does this rule apply to all programs or a specific program?	
Program		
Action	O All programs	
Profile	Rule applies to all connections on the computer that match other rule properties.	
Name	This program path:	
	Browse	
	Example: c:\path\program.exe %ProgramFiles%\browser\browser.exe	
	Leam more about specifying programs           < Back	

✓ Leave the pages below without changes:

Mew Inbound Rule Wize	ard	x
Action		
Specify the action to be taken	n when a connection matches the conditions specified in the rule.	
Steps:		
Rule Type	What action should be taken when a connection matches the specified conditions?	
Program	Allow the connection	
Action	This includes connections that are protected with IPsec as well as those are not.	
Profile	Allow the connection if it is secure	
Name	This includes only connections that have been authenticated by using IPsec. Connections will be secured using the settings in IPsec properties and rules in the Connection Security Rule node. Customize  Block the connection	
	Learn more about actions           Learn more about actions           < Back	



✓ Here you should to specify the name of this rule. E.g. MyApplicationRule.

🔐 New Inbound Rule Wizard		×
Name		
Specify the name and description of	f this rule.	
Steps:		
Rule Type		
Program		
Action	• 27.03	
Profile	Name:	
Name		
	Description (optional):	
		_
	< <u>B</u> ack <u>Enish</u> Cancel	